C SERIES

C8

TWO-WAY, FULL-RANGE, 8-INCH CEILING MOUNT LOUDSPEAKER SYSTEM



SPECIFICATIONS

Loudenoakor Typo:	Two-way, full-	range, coaxial	ceiling loudspea	ıker,
Loudspeaker Type:	8 ohm or 70V/100V operation			
Operating Range:	65 Hz to 13.5 kHz (-10 dB)			
Frequency Response:	100 Hz to 12.5 kHz (-3 dB)			
Max Input Ratings (8 ohm):	60W continuous, 150W program 21.9 volts RMS, 43.8 volts momentary peak			
Transformer Taps - 70V: 100V:				
Distortion—	10% Full Power:		1% Full Powe	
500 Hz	2nd Harmonic 0.62%	3rd Harmonic 0.27%	2nd Harmonic 0.33%	3rd Harmonic 0.07%
	0.83%	0.88%	0.49%	0.38%
8 kHz	2.17%	0.15%	0.73%	0.06%
Sensitivity (1W/1m):	91 dB SPL (100 Hz to 12.5 kHz 1/3 octave bands) 91 dB SPL (250 Hz to 4 kHz speech range)			
Maximum Output - 8Ω: 70V: 100V:	109 dB SPL / 115 dB SPL (peak) 106 dB SPL / 112 dB SPL (peak) 106 dB SPL / 112 dB SPL (peak)			
Nominal Impedance:	8 ohms			
Minimum Impedance:	7.6 ohms @ 200 Hz			
Nominal Coverage:	120° conical (1 kHz to 6 kHz ±70°) 120° conical (500 Hz to 6 kHz ±70°)			
Axial Q / DI:	4.7 / 6.6, 500 Hz to 6 kHz			
Crossover Frequency:	2 kHz			
Recommended Signal Processing:	85 Hz, at 24 dB per octave high pass filter			
Drivers:	LF 1 x 8-inch cone HF 1 x 3/4-inch exit compression driver			
Driver Protection:	Self-resetting solid state circuit breaker			
Input Connection:	4-pole Euroblock connector with two pair of non-interrupt parallel connections			
Controls:				
Enclosure:	Corrosion-resistant zinc plated steel			
Finish:	White			
Mounting/Rigging Provisions:	2 ABS mounting clamps with 1.75-inch grip range			
Grille:	Powder coated steel with safety line, white finish, paintable			
Baffle:	Reflex loaded UL 94V-0 rated ABS			
Safety Features:	2 x safety hang points			
Safety Agency Ratings:	ETL listed to comply with UL1480, UL2043 and CSA60065. Suitable for use in air handling spaces per NFPA 70 and NFPA 90.			
Required Accessories:	Electronic high pass filter			
Supplied Accessories:	Tile support bridge rails, grille, paint mask, cut-out template, flat screwdriver			
Optional Accessories:	C8-CATR Can Adapter / Trim Ring (white) C8-GRL-B Black Grille C8-NCB New Construction Bracket			
Dimensions - Width: Depth:	11.30 inches (287.0 mm) bezel diameter 7.55 inches (191.8 mm) can depth			
Cutout Diameter:	10.35 inches (263.0 mm)			
Weight:	8.4 lbs (3.8 kg)			

NOTES:

1. Sensitivity: Full space measurement at 3.28ft (1m), calculated using input of 2.83 volts RMS

2. Watts: All wattage figures are calculated using the rated nominal impedance.



APPLICATIONS

- · Convention centers, exhibit halls
- · Corporate training rooms, ballrooms
- Athletic venues, sports facilities, health clubs
- Houses of worship
- Malls, airports
- · Nightclubs, bars, restaurants

FEATURES

- · High intelligibility with exceptional uniform coverage
- · Consistent, wide dispersion up to 16 kHz
- True coaxial loudspeakers with HF compression drivers
- Tru-Phase[™] high-frequency waveguide
- Spring loaded Drop-Stop™ installation assistant tabs support the back can on the included rails simplify installation
- Uniquely designed tile bridge support rails prevent ceiling tile sagging
- External loop-through Euroblock connectors
- Rear cover with integrated cable clamp (strain relief) and optional conduit knockout
- · Face-mounted adjustable tap position selector switch
- Selectable 8 ohm or 70V/100V operation


DESCRIPTION

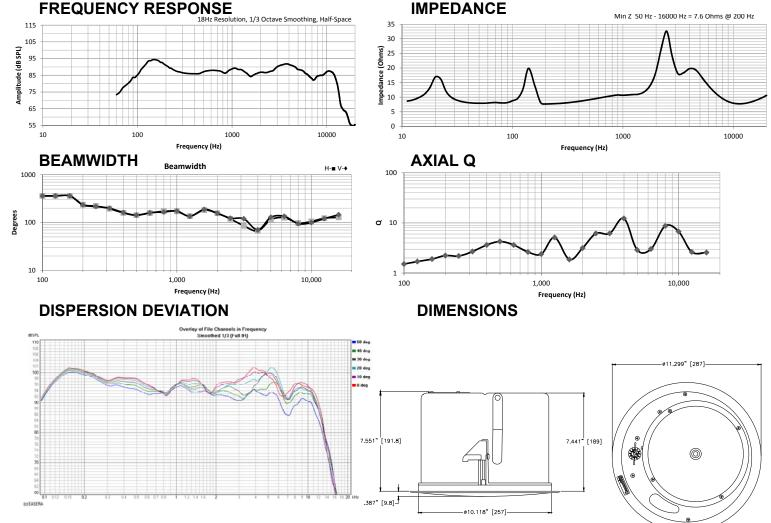
The C SERIES C8 provides high quality paging and musical performance. Uniform voicing throughout the C SERIES means that the C8 can be combined with other models of the Commercial Design product family without compromising consistency from zone to zone. Tru-Phase™ Community's proprietary waveguide produces a consistently wide conical polar response up to 16 kHz. The genuine coaxial design uses separate magnets for the LF and HF drivers for reduced distortion and industry-leading sensitivity, thereby permitting up to 3 dB greater output level while requiring up to half the amplification power of competing products. Exclusive Drop-Stop™ tabs allow single-handed placement to speed installation and reduce labor time. Drop-Stop's spring-loaded legs support the back can so that the installer no longer needs to hold the can against the tile while tightening the clamps. The front-face wattage selector switch enables quick adjustment of 70V/100V tap levels. A variety of installation accessories are available to accommodate different ceiling materials.

C SERIES

C8

TWO-WAY, FULL-RANGE, 8-INCH CEILING MOUNT LOUDSPEAKER SYSTEM





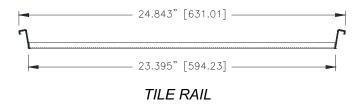
ARCHITECTURAL SPECIFICATIONS

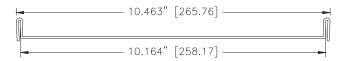
The loudspeaker system shall be a two-way, full-range ceiling mount system with a 8-inch low frequency transducer with a coaxially mounted 0.75-inch exit high frequency compression driver. The drivers shall be connected to an integral crossover with a crossover frequency of 2 kHz. with a self-resetting solid state circuit breaker for driver protection. The paintable loudspeaker baffle shall be constructed of UL 94V-0 rated ABS material and available in a white finish. The back can shall be constructed of corrosion-resistant zinc plated steel featuring spring loaded Drop-Stop™ installation assistant tabs. The back can shall include a recessed termination box with a removable locking connector with screw terminals for secure wire termination with "loop through" ability. Strain relief will be provided by a clamping mechanism for use with plenum rated cable or conduit. The system shall have an amplitude response of 65 Hz to 13.5 kHz (-10dB) and a low impedance (8 ohm) input capability of 22V RMS. The sensitivity at 1W/1m shall be 91 dB SPL (100 Hz to 12.5 kHz 1/3 octave bands). The loudspeaker system shall have a conical coverage pattern of 120° conical (500 Hz - 6 kHz ±70°). The nominal system impedance shall be 8 ohms (in low impedance setting). The system shall be equipped with a 30W high performance autoformer for use in 70.7V or 100V distributed audio systems with 30W, 15W, 7.5W, and 3.75W taps available in 70.7V distributed systems (30W, 15W, 7.5W taps available in 100V distributed systems). An easily accessible front-face tap selector switch located on the front baffle, which is concealed by the supplied removable grille, shall be available for selecting autoformer and low impedance settings. Two tile rails and two spacer support bridge rails shall be included. The loudspeaker system shall have a bezel diameter of 11.30 inches (287.0 mm), a can depth of 7.55 inches (191.8 mm) and weigh 8.4 lbs (3.8 kg). There shall be available an optional Can Adapter/Trim Ring (available in both white and black) for retrofit installations of the loudspeaker system into an existing larger industry back can or into an existing but oversized ceiling hole up to 11 inches (279 mm) in diameter, and an optional New Construction Bracket for installing the loudspeaker system in new construction before drywall or plaster is put into place. An optional black grille to assist in color matching the C8 into an installation requiring a black ceiling loudspeaker shall also be available.

The system shall be ETL listed to comply with UL1480, UL2043 and CSA60065 and suitable for use in air handling spaces per NFPA70 and NFPA90. The loudspeaker system shall be the Community C SERIES C8.

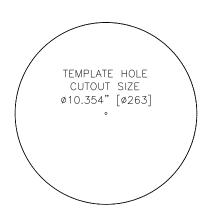
Community strives to improve its products on a continual basis. Specifications are therefore subject to change without notice.

INCLUDED ACCESSORIES



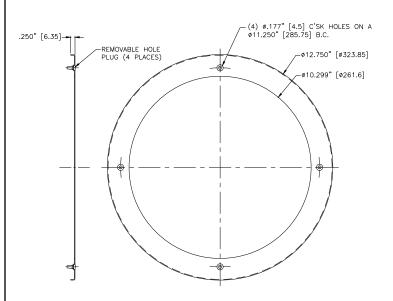


TILE RAIL SPACER

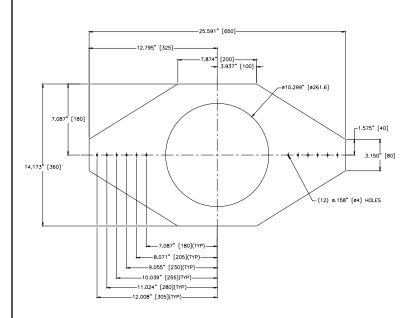


HOLE CUT-OUT TEMPLATE

OPTIONAL ACCESSORIES



CAN ADAPTER / TRIM RING



NEW CONSTRUCTION BRACKET