CMS 403DCe





Features

- Advanced new Dual Concentric driver design utilizing Omnimagnet technology
- Torus Ogive Waveguide device for improved broadband directivity
- Improved time alignment and phase coherence, delivering even better sonic performance
- High power and high sensitivity with extended frequency response and very low distortion
- Improved LF performance for applications where genuine bottom-end is a must
- Low insertion-loss, 30 watt line transformer for a more powerful and dynamic performance
- · Convenient front-tapping switch for settings
- Adjustable tilt angle with 360-degree rotation to accomodate difficult loudspeaker placements
- Three-clamp, self-aligning mounting system
- UV resistant baffle and grille
- Packaged with classic grille, tile rails and C-ring for quick and easy installation and simple stocking logistics

Applications

- Voice Alarm Systems
- Multizone Foreground Music & Paging Systems
- Boardrooms & Offices
- Business Music Systems
- Airports, Convention Centres, Hotels
- Reception / Waiting Rooms
- · Houses of Worship
- Retail Outlets / Shopping Malls
- Lounges / Bars
- Cruise Ships
- Courtrooms

Product description

The Tannoy CMS 403DCe is a full bandwidth, high power-handling and high sensitivity loudspeaker built around CMS 3.0 – the third generation of Tannoy's revolutionary Ceiling Monitor System technology. Based on an all-new evolution of Tannoy's proprietary Dual Concentric point-source driver, the CMS 403DCe has been fundamentally re-engineered to deliver wider and more consistent broadband directivity, even greater intelligibility, and a more accurate and linear response.

The new Dual Concentric driver design features revolutionary Omnimagnet™ technology and unique patent-pending Torus Ogive Waveguide™ device, together providing more consistent and controlled directivity along with improved high frequency response. Improved time-alignment and greater coherence between LF and HF results in a wider sweet spot for enhanced performance both on-and off-axis. The re-designed baffle provides a subtle extension to the waveguide effect for additional sonic benefits.

Specifically designed for fast, simple and cost effective installation in new and existing buildings, the CMS 403DCe can be entirely angled towards the listener within the fixed ceiling-mounting ring. By discreetly pivoting the loudspeaker towards the desired area of coverage, the problems of difficult speaker placement - particularly in less than perfect room configurations – are easily overcome.

The CMS 403DCe utilizes a 16 ohm driver, making it ideal for use in high performance low-impedance systems (with optimized performance when used in conjunction with Lab.gruppen LUCIA amplifiers). A low-insertion loss 30W transformer is included, with convenient front switching for taps at 30 W, 15 W and 7.5 W, with an additional 3.75 W tap for traditional constant voltage systems.

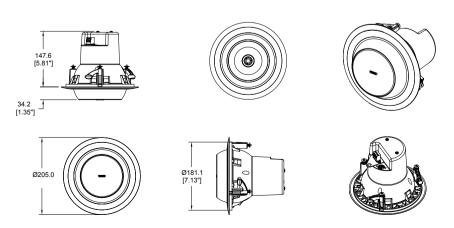
The CMS 403DCe is supplied with an integral back-can, ready to install as a single unit. The removable locking connector has screw terminals for secure wire termination and loop-thru facility. Strain relief is provided by a clamping mechanism for use with plenum-rated cable or conduit, while the new design's spring-loaded and self-aligning clamps make for even quicker and easier installation. All models are supplied with two tile support rails and one C-ring; a plaster (mud) ring is available as an optional accessory.

Physical data

Bezel diameter: 205.0 mm (8.07") Hole Cutout Diameter: 187.0 mm (7.36")

Front of ceiling

to rear of pod: 147.6 mm (5.81")



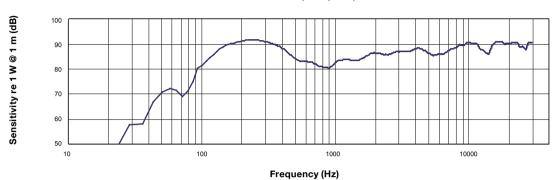


Technical Data Sheet

CMS 403DCe

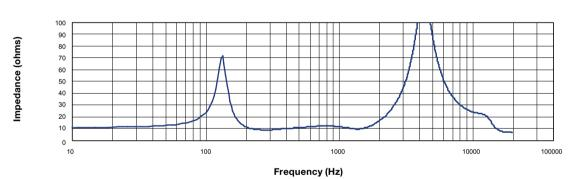
Performance measurements





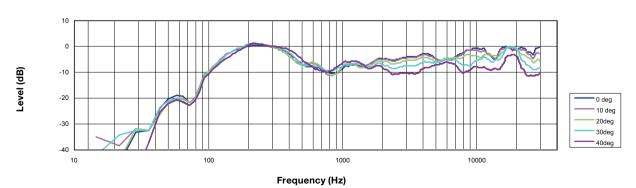
Anechoic Frequency Response

Impedance vs frequency



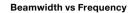
Impedance

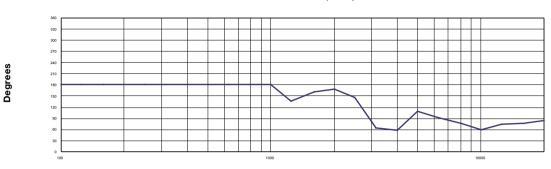
Off-axis Frequency Response



Off Axis Response

Performance measurements

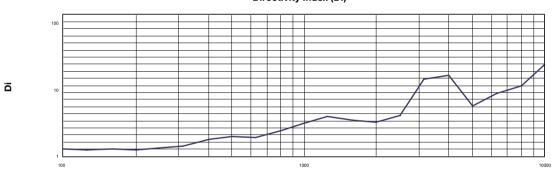




Frequency (Hz)

Beamwidth

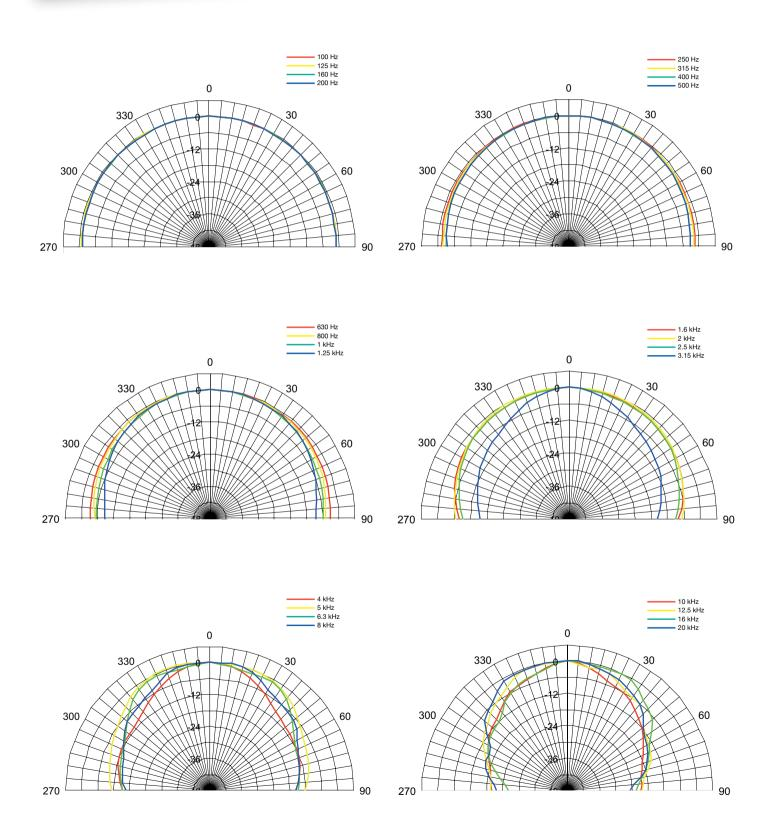
Directivity Index (DI)



Frequency (Hz)

Directivity Index

Polar plots (1/3 octave)



Technical Data Sheet

Specifications

CMS 403DCe

Frequency response (-3 dB) (1)

BM Backcan

Frequency range (-10 dB) (1)

BM Backcan

System sensitivity (1 W @ 1 m) (2)

Nominal Coverage Angle

Power Handling (3)

Average 60 W 120 W Programme Peak 240 W

Recommended Amplifier Power 120 W @ 16 ohms

Nominal Impedance (Lo, Z) Rated maximum SPL

Average 106 dB Peak 112 dB

Transformer Taps (via front rotary switch)

30 W (165 Ω) / 15 W (330 Ω) / 7.5 W (660 Ω) / 3.75 W (1320 Ω) /

16 ohms

OFF & low impedance operation

88 dB (1 W = 4 V for 16 Ohms)

30 W (330 Ω) / 15 W (660 Ω) / 7.5 W (1320 Ω) / 100 V

OFF & low impedance operation

Dual Concentric point source driver 1 x 100 mm (4.0") Dual Concentric driver, using Omnimagnet technology

110 Hz - 50 kHz

80 Hz - 54 kHz

90 degrees conical

Low Frequency 35 mm (1.38") voice coil, treated multi fiber paper pulp cone

20 mm (0.79") PEI dome **High Frequency**

Physical

Enclosure

Backcan Reflex loaded UL 94V-0 rated ABS Raffle Reflex loaded UL 94V-0 rated ABS Grille Steel, with weather resistant coating

Safety Features Safety ring located at rear of enclosure for load bearing safety bond

Clamping Design Min / Max clamping range: 0.0 mm (0.0") /

20.0 mm (0.79")

Recommended clamp torque: 1.5 Nm

Backcan

Blind Mount (BM) Complete with fixed backcan

Removable locking connector with screw terminals with Connectors

"loop through" facility

Compliance UL-1480, UL-2043, CE

Dimensions

Bezel diameter 205.0 mm (8.07") Front of ceiling to rear of pod 147.6 mm (5.81") Hole cutout diameter 187 mm (7.36") Net Weight (ea) 2.75 kg (6.06 lbs)

Included Accessories C-Ring, tile-bridge kit, paint mask, cut-out template, grille

Plaster (mud) ring **Optional Accessories**

Packed Quantity

Ordering Information Part Number

Colour

8001 7410 CMS 403DCe

White / Paintable

8001 4180

CMS 403e Plaster (Mud) Ring

Zinc Plated Steel



- Average over stated bandwidth. Measured in an IEC baffle in an Anechoic Chamber
- Unweighted pink noise input, measured at 1 metre on axis
- Long term power handling capacity as defined in EIA - 426B test

A full range of measurements, performance data, CLF and Ease™ Data for CMS 403DCe can be downloaded from www.tannoypro.com.

Tannoy operates a policy of continuous research and development. The introduction of new materials or manufacturing methods may introduce variations in actual performance; however, actual performance always will equal or exceed the published specifications, which Tannoy reserves the right to alter without prior notice. Please verify the latest specifications when dealing with critical applications.

Copyright (c) 2015 Tannov Limited. All rights reserved.