



APPLICATIONS

- Convention centers, exhibit halls
- · Corporate training rooms, ballrooms
- Athletic venues, sports facilities, health clubs
- · Houses of worship
- · Malls, airports

FEATURES

- · High intelligibility with exceptional uniform coverage
- · Consistent, wide dispersion up to 16 kHz
- True coaxial loudspeakers with HF compression drivers
- Tru-Phase[™] high-frequency waveguide
- Patented Carbon Ring Cone Technology™
- Spring loaded Drop-Stop[™] installation assistant tabs support the back can on the included rails and C-ring to simplify installation
- Uniquely designed tile bridge support rails and snap-on C-ring support plates prevent sag
- Twist-Assist[™] loudspeaker face retainer tabs for fast and easy installation
- ¾-inch and 1-inch knock-outs on the sides of the back can
- External loop-through Euroblock connectors
- Rear cover with integrated cable clamp (strain relief) and optional conduit knockout
- Selectable 8 ohm or 70V/100V operation
- · Back can and face-only packages available
- Five year warranty

The flagship model of the D SERIES, the **D10** exceeds the performance of competing "high-ceiling" models. The D10 provides high-level foreground music, loud-and-clear paging (even in noisy environments), and readily supports large systems in sports facilities, clubs, or concert venues for delay and zone fill. Characterized by powerful, musical performance and superb speech intelligibility, the D10 represents a significant change in the ceiling speaker market segment.

D10's can readily be combined with smaller members of the Distributed Design family due to Community's uniform voicing technology, providing additional power and LF response in areas that require it. True coaxial design uses separate magnets for the LF and HF drivers for reduced distortion and industry-leading sensitivity permitting 3 dB to 6 dB greater output level, while requiring half the amplification power of competing products.

The proprietary **Tru-Phase[™]** waveguide and perfectly centered driver produce a consistently wide conical polar response up to 16 kHz. Community's patented **Carbon Ring Cone Technology[™]** increases the effective cone area to further reduce distortion while reinforcing the cone for improved durability.

Exclusive **Drop-Stop**[™] and **Twist-Assist**[™] tabs allow single-handed placement to speed installation and reduce labor time. Drop-Stop's spring-loaded legs support the back can on the included tile rails and snap-on C-ring, so that the installer no longer needs to hold the can against the tile while tightening the clamps. Twist-Assist performs a similar function for the baffle assembly: when the loudspeaker back cans are pre-installed into a conduit system for termination at a later date, a simple twist of the baffle into the back can brings the Twist-Assist clips together, supporting the baffle assembly while the installer fastens the screws.

The front-face wattage selector switch enables quick adjustment of levels, while the high-power internal autoformer permits full power output with 70V or 100V lines. A variety of installation accessories are available to accommodate different ceiling materials. The D10 face-only assembly and back can are also available for separate purchase.



D SERIES TWO-WAY 10-INCH HIGH OUTPUT CEILING MOUNT LOUDSPEAKER

Distributed Design









SPECIFICATIONS

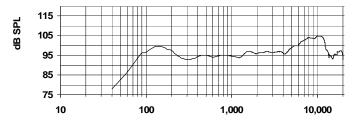
Selection Sele	Loudspeaker Type:	Two-way, full-range, coaxial ceiling loudspeaker, 8 ohm or 70V/100V operation
Frequency Response: 75 Hz - 20 kHz (±5 dB)		
Max Input Ratings (8 ohm):	1 0 0	
40 volts RMS, 89 volts momentary peak		` '
Distortion—10% Full Power: 500 Hz		40 volts RMS, 89 volts momentary peak
100 Hz	•	
500 Hz 2 kHz 2 kHz 2 kHz 3 kHz 1.04% 0.01% 8 kHz 1.04% 0.01% Sensitivity (1W/Im): 98 dB SPL (100 Hz to 12.5 kHz 1/3 octave bands) 97 dB SPL (250 Hz to 4 kHz speech range) Maximum Output: 121 dB SPL / 127 dB SPL (peak 8 ohm) Nominal Impedance: 8 ohms Minimum Impedance: 6.6 ohms @ 190 Hz Nominal Coverage: 88° conical (1 kHz to 6 kHz) 100° conical (500 Hz to 6 kHz) 100° conical (500 Hz to 6 kHz) Crossover Frequency: 1 kHz Recommended Signal Processing: 58 Hz high pass filter Drivers: Self-resetting solid state circuit breaker Input Connection: Self-resetting solid state circuit breaker Input Connection: 4-position Euroblock connector Controls: Front-face wattage / low impedance selector switch Enclosure: Corrosion-resistant zinc plated steel Mounting/Rigging Provisions: 4 steel mounting clamps with 3-inch grip range Grille: Powder coated steel with safety line, white finish, paintable Baffle: Reflex loaded UL 94V-0 rated ABS Safety Agency Ratings: ETL listed to comply with UL1480, UL2043 and CSA60065. Suitable for use in air handling spaece per NFPA 70 and NFPA 90. Face-Only / Back Can Options: Electronic high pass filter Supplied Accessories: C-Ring supporting plate, tile support bridge rails, grille, paint mask, cut-out template, flat screwdriver Optional Accessories: C-Ring supporting plate, tile support bridge rails, grille, paint mask, cut-out template, flat screwdriver Optional Accessories: C-Ring supporting plate, tile support bridge rails, grille, paint mask, cut-out template, flat screwdriver Optional Accessories: C-Ring supporting plate, tile support bridge rails, grille, paint mask, cut-out template, flat screwdriver Optional Accessories: 15.197 inches (336 mm) bezel diameter Dimensions—Width: 15.197 inches (336 mm) bezel diameter Dimensions—Width: 15.197 inches (336 mm) bezel diameter	500 Hz 2 kHz	0.92%
Maximum Output: 121 dB SPL (250 Hz to 4 kHz speech range) Nominal Impedance: 8 ohms 6.6 ohms @ 190 Hz Nominal Coverage: 88° conical (1 kHz to 6 kHz) 100° conical (500 Hz to 6 kHz) 100	500 Hz 2 kHz	0.17% 0.71% 0.07% 0.16%
Nominal Impedance: 8 ohms Minimum Impedance: 6.6 ohms @ 190 Hz Nominal Coverage: 88° conical (1 kHz to 6 kHz) 100° conical (500 Hz to 6 kHz) 100° conical (500 Hz to 6 kHz) 100° conical (500 Hz to 6 kHz) Axial Q / DI: 6.5 / 8.1, 500 Hz to 6 kHz Crossover Frequency: 1 kHz Recommended Signal Processing: 58 Hz high pass filter Drivers: LF 1 x 10-inch HF 1 x 1.25-inch exit compression driver Driver Protection: Self-resetting solid state circuit breaker Input Connection: 4-position Euroblock connector Controls: Front-face wattage / low impedance selector switch Enclosure: Corrosion-resistant zinc plated steel Mounting/Rigging Provisions: 4 steel mounting clamps with 3-inch grip range Grille: Powder coated steel with safety line, white finish, paintable Baffle: Reflex loaded UL 94∨0 rated ABS Safety Features: 4 x safety hang points Safety Agency Ratings: ETL listed to comply with UL1480, UL2043 and CSA60065. Suitable for use in air handling spaces per NFPA 70 and NFPA 90. Face-Only / Back Can Options: D10-F0 Face-Only Assembly D10-BC Back Can Required Accessories: Electronic high pass filter Supplied Accessories: C-Ring supporting plate, tile support bridge rails, grille, paint mask, cut-out template, flat screwdriver Optional Accessories: D10-NCB New Construction Bracket Dimensions—Width: 15.197 inches (386 mm) bezel diameter 9938 inches (252 4 mm) can depth	Sensitivity (1W/1m):	
Minimum Impedance: 6.6 ohrns @ 190 Hz Nominal Coverage: 88º conical (1 kHz to 6 kHz) 100º conical (500 Hz to 6 kHz) Axial Q / Di: 6.5 / 8.1, 500 Hz to 6 kHz Crossover Frequency: 1 kHz Recommended Signal Processing: 58 Hz high pass filter Drivers: LF 1 x 10-inch HF 1 x 1.25-inch exit compression driver Self-resetting solid state circuit breaker Input Connection: 4-position Euroblock connector Controls: Front-face wattage / low impedance selector switch Enclosure: Corrosion-resistant zinc plated steel Mounting/Rigging Provisions: 4 steel mounting clamps with 3-inch grip range Grille: Powder coated steel with safety line, white finish, paintable Baffle: Reflex loaded UL 94V-0 rated ABS Safety Features: 4 x safety hang points Safety Agency Ratings: ETL listed to comply with UL1480, UL2043 and CSA60065. Suitable for use in air handling spaces per NFPA 70 and NFPA 90. Face-Only / Back Can Options: Electronic high pass filter Supplied Accessories: Electronic high pass filter Optional Accessories: C-Ring supporting plate, tile support bridge rails, grille, paint mask, cut-out template, flat screwdriver Optional Accessories: D10-NCB New Construction Bracket Dimensions—Width: Depth: Post Cause of S99 mm)	Maximum Output:	121 dB SPL / 127 dB SPL (peak 8 ohm)
Nominal Coverage: 88° conical (1 kHz to 6 kHz) 100° conical (500 Hz to 6 kHz) Axial Q / DI: 6.5 / 8.1, 500 Hz to 6 kHz Crossover Frequency: 1 kHz Recommended Signal Processing: 58 Hz high pass filter Drivers: LF 1 x 10-inch HF 1 x 1.25-inch exit compression driver Briver Protection: Self-resetting solid state circuit breaker Input Connection: 4-position Euroblock connector Controls: Front-face wattage / low impedance selector switch Enclosure: Corrosion-resistant zinc plated steel Mounting/Rigging Provisions: 4 steel mounting clamps with 3-inch grip range Grille: Powder coated steel with safety line, white finish, paintable Baffle: Reflex loaded UL 94V-0 rated ABS Safety Features: 4 x safety hang points ETL listed to comply with UL1480, UL2043 and CSA60065. Suitable for use in air handling spaces per NFPA 70 and NFPA 90. Face-Only / Back Can Options: D10-F0 Face-Only Assembly D10-BC Back Can Required Accessories: Electronic high pass filter Supplied Accessories: C-Ring supporting plate, tile support bridge rails, grille, paint mask, cut-out template, flat screwdriver Optional Accessories: D10-NCB New Construction Bracket Dimensions—Width: Depth: Depth: D4.125 inches (359 mm)	Nominal Impedance:	8 ohms
Axial Q / Di: 6.5 / 8.1, 500 Hz to 6 kHz Crossover Frequency: 1 kHz Recommended Signal Processing: 58 Hz high pass filter Drivers: LF 1 x 10-inch HF 1 x 1.25-inch exit compression driver Self-resetting solid state circuit breaker Input Connection: Controls: Front-face wattage / low impedance selector switch Corrosion-resistant zinc plated steel Mounting/Rigging Provisions: 4 steel mounting camps with 3-inch grip range Grille: Powder coated steel with safety line, white finish, paintable Baffle: Reflex loaded UL 94V-0 rated ABS Safety Features: 4 x safety hang points Safety Agency Ratings: Sittable for use in air handling spaces per NFPA 70 and NFPA 90. Face-Only / Back Can Options: D10-F0 Face-Only Assembly D10-BC Back Can Required Accessories: Electronic high pass filter Supplied Accessories: C-Ring supporting plate, tile support bridge rails, grille, paint mask, cut-out template, flat screwdriver Optional Accessories: D10-NCB New Construction Bracket Dimensions—Width: Depth: D4.125 inches (355 mm) D5.25 mm)	Minimum Impedance:	6.6 ohms @ 190 Hz
Crossover Frequency: 1 kHz Recommended Signal Processing: 58 Hz high pass filter Drivers: LF 1 x 10-inch HF 1 x 1.25-inch exit compression driver Driver Protection: Self-resetting solid state circuit breaker Input Connection: 4-position Euroblock connector Controls: Front-face wattage / low impedance selector switch Enclosure: Corrosion-resistant zinc plated steel Mounting/Rigging Provisions: 4 steel mounting clamps with 3-inch grip range Grille: Powder coated steel with safety line, white finish, paintable Baffle: Reflex loaded UL 94V-0 rated ABS Safety Features: 4 x safety hang points Safety Agency Ratings: ETL listed to comply with UL1480, UL2043 and CSA60065. Suitable for use in air handling spaces per NFPA 70 and NFPA 90. Face-Only / Back Can Options: D10-FC Face-Only Assembly D10-BC Back Can Required Accessories: Electronic high pass filter Supplied Accessories: C-Ring supporting plate, tile support bridge rails, grille, paint mask, cut-out template, flat screwdriver Optional Accessories: D10-NCB New Construction Bracket Dimensions—Width: Depth: 15.197 inches (386 mm) bezel diameter 9.938 inches (252.4 mm) can depth Cutout Diameter: 14.125 inches (359 mm)	Nominal Coverage:	
Recommended Signal Processing: Drivers: LF 1 x 10-inch HF 1 x 1.25-inch exit compression driver Self-resetting solid state circuit breaker Input Connection: Controls: Front-face wattage / low impedance selector switch Enclosure: Corrosion-resistant zinc plated steel Mounting/Rigging Provisions: 4 steel mounting clamps with 3-inch grip range Grille: Powder coated steel with safety line, white finish, paintable Baffle: Reflex loaded UL 94V-0 rated ABS Safety Features: 4 x safety hang points Safety Agency Ratings: ETL listed to comply with UL1480, UL2043 and CSA60065. Suitable for use in air handling spaces per NFPA 70 and NFPA 90. Face-Only / Back Can Options: D10-FC Face-Only Assembly D10-BC Back Can Required Accessories: Electronic high pass filter C-Ring supporting plate, tile support bridge rails, grille, paint mask, cut-out template, flat screwdriver Optional Accessories: Dimensions—Width: Depth: Depth: Depth: Depth: Divided Signal Provision driver Divided Signal Provision driver Selection driver Divided Signal Provision driver Divided Signal Provision driver Divided State Can Options Divided Signal Provision driver Divided Signal Provision driver Divided Signal Provision driver Divided Signal Provision driver Divided State Can Options Divided State Can Option driver Divided Signal Provision driver Divided State Can Option driver Div	Axial Q / DI:	6.5 / 8.1, 500 Hz to 6 kHz
Drivers: LF 1 x 10-inch HF 1 x 1.25-inch exit compression driver Driver Protection: Self-resetting solid state circuit breaker Input Connection: 4-position Euroblock connector Controls: Front-face wattage / low impedance selector switch Enclosure: Corrosion-resistant zinc plated steel Mounting/Rigging Provisions: 4 steel mounting clamps with 3-inch grip range Grille: Powder coated steel with safety line, white finish, paintable Baffle: Reflex loaded UL 94V-0 rated ABS Safety Features: 4 x safety hang points Safety Agency Ratings: ETL listed to comply with UL1480, UL2043 and CSA60065. Suitable for use in air handling spaces per NFPA 70 and NFPA 90. Face-Only / Back Can Options: D10-FO Face-Only Assembly D10-BC Back Can Required Accessories: Electronic high pass filter Supplied Accessories: C-Ring supporting plate, tile support bridge rails, grille, paint mask, cut-out template, flat screwdriver Optional Accessories: D10-NCB New Construction Bracket Dimensions—Width: Depth: 15.197 inches (386 mm) bezel diameter 9.938 inches (252.4 mm) can depth Cutout Diameter: 14.125 inches (359 mm)	Crossover Frequency:	1 kHz
HF 1 x 1.25-inch exit compression driver Driver Protection: Self-resetting solid state circuit breaker Input Connection: 4-position Euroblock connector Controls: Front-face wattage / low impedance selector switch Enclosure: Corrosion-resistant zinc plated steel Mounting/Rigging Provisions: 4 steel mounting clamps with 3-inch grip range Grille: Powder coated steel with safety line, white finish, paintable Baffle: Reflex loaded UL 94V-0 rated ABS Safety Features: 4 x safety hang points Safety Agency Ratings: ETL listed to comply with UL1480, UL2043 and CSA60065. Suitable for use in air handling spaces per NFPA 70 and NFPA 90. Face-Only / Back Can Options: D10-FO Face-Only Assembly D10-BC Back Can Required Accessories: Electronic high pass filter Supplied Accessories: C-Ring supporting plate, tile support bridge rails, grille, paint mask, cut-out template, flat screwdriver Optional Accessories: D10-NCB New Construction Bracket Dimensions—Width: Depth: 15.197 inches (386 mm) bezel diameter 9.938 inches (252.4 mm) can depth Cutout Diameter: 14.125 inches (359 mm)	Recommended Signal Processing:	58 Hz high pass filter
Input Connection: 4-position Euroblock connector Controls: Front-face wattage / low impedance selector switch Enclosure: Corrosion-resistant zinc plated steel Mounting/Rigging Provisions: 4 steel mounting clamps with 3-inch grip range Powder coated steel with safety line, white finish, paintable Baffle: Reflex loaded UL 94V-0 rated ABS Safety Features: 4 x safety hang points Safety Agency Ratings: ETL listed to comply with UL1480, UL2043 and CSA60065. Suitable for use in air handling spaces per NFPA 70 and NFPA 90. Face-Only / Back Can Options: D10-FO Face-Only Assembly D10-BC Back Can Required Accessories: Electronic high pass filter Supplied Accessories: C-Ring supporting plate, tile support bridge rails, grille, paint mask, cut-out template, flat screwdriver Optional Accessories: D10-NCB New Construction Bracket Dimensions—Width: Depth: 15.197 inches (386 mm) bezel diameter 9.938 inches (252.4 mm) can depth Cutout Diameter: 14.125 inches (359 mm)	Drivers:	
Controls: Front-face wattage / low impedance selector switch Enclosure: Corrosion-resistant zinc plated steel Mounting/Rigging Provisions: 4 steel mounting clamps with 3-inch grip range Grille: Powder coated steel with safety line, white finish, paintable Baffle: Reflex loaded UL 94V-0 rated ABS Safety Features: 4 x safety hang points Safety Agency Ratings: ETL listed to comply with UL1480, UL2043 and CSA60065. Suitable for use in air handling spaces per NFPA 70 and NFPA 90. Face-Only / Back Can Options: D10-FO Face-Only Assembly D10-BC Back Can Required Accessories: Electronic high pass filter Supplied Accessories: C-Ring supporting plate, tile support bridge rails, grille, paint mask, cut-out template, flat screwdriver Optional Accessories: D10-NCB New Construction Bracket Dimensions—Width: Depth: 15.197 inches (386 mm) bezel diameter 9.938 inches (252.4 mm) can depth Cutout Diameter: 14.125 inches (359 mm)	Driver Protection:	Self-resetting solid state circuit breaker
Enclosure: Corrosion-resistant zinc plated steel Mounting/Rigging Provisions: 4 steel mounting clamps with 3-inch grip range Grille: Powder coated steel with safety line, white finish, paintable Baffle: Reflex loaded UL 94V-0 rated ABS Safety Features: 4 x safety hang points Safety Agency Ratings: ETL listed to comply with UL1480, UL2043 and CSA60065. Suitable for use in air handling spaces per NFPA 70 and NFPA 90. Face-Only / Back Can Options: D10-FO Face-Only Assembly D10-BC Back Can Required Accessories: Electronic high pass filter Supplied Accessories: C-Ring supporting plate, tile support bridge rails, grille, paint mask, cut-out template, flat screwdriver Optional Accessories: D10-NCB New Construction Bracket Dimensions—Width: Depth: 9.938 inches (252.4 mm) can depth Cutout Diameter: 14.125 inches (359 mm)	Input Connection:	4-position Euroblock connector
Mounting/Rigging Provisions: Grille: Powder coated steel with safety line, white finish, paintable Baffle: Reflex loaded UL 94V-0 rated ABS Safety Features: 4 x safety hang points ETL listed to comply with UL1480, UL2043 and CSA60065. Suitable for use in air handling spaces per NFPA 70 and NFPA 90. Face-Only / Back Can Options: D10-FO Face-Only Assembly D10-BC Back Can Required Accessories: Electronic high pass filter Supplied Accessories: C-Ring supporting plate, tile support bridge rails, grille, paint mask, cut-out template, flat screwdriver Optional Accessories: D10-NCB New Construction Bracket Dimensions—Width: Depth: 9.938 inches (252.4 mm) can depth Cutout Diameter: 14.125 inches (359 mm)	Controls:	Front-face wattage / low impedance selector switch
Grille: Powder coated steel with safety line, white finish, paintable Reflex loaded UL 94V-0 rated ABS Safety Features: 4 x safety hang points Safety Agency Ratings: ETL listed to comply with UL1480, UL2043 and CSA60065. Suitable for use in air handling spaces per NFPA 70 and NFPA 90. Face-Only / Back Can Options: D10-FO Face-Only Assembly D10-BC Back Can Required Accessories: Electronic high pass filter Supplied Accessories: C-Ring supporting plate, tile support bridge rails, grille, paint mask, cut-out template, flat screwdriver Optional Accessories: D10-NCB New Construction Bracket Dimensions—Width: Depth: 15.197 inches (386 mm) bezel diameter 9.938 inches (252.4 mm) can depth Cutout Diameter: 14.125 inches (359 mm)	Enclosure:	Corrosion-resistant zinc plated steel
Baffle: Reflex loaded UL 94V-0 rated ABS Safety Features: 4 x safety hang points Safety Agency Ratings: ETL listed to comply with UL1480, UL2043 and CSA60065. Suitable for use in air handling spaces per NFPA 70 and NFPA 90. Face-Only / Back Can Options: D10-FO Face-Only Assembly D10-BC Back Can Required Accessories: Electronic high pass filter Supplied Accessories: C-Ring supporting plate, tile support bridge rails, grille, paint mask, cut-out template, flat screwdriver Optional Accessories: D10-NCB New Construction Bracket Dimensions—Width: Depth: 15.197 inches (386 mm) bezel diameter 9.938 inches (252.4 mm) can depth Cutout Diameter: 14.125 inches (359 mm)	Mounting/Rigging Provisions:	4 steel mounting clamps with 3-inch grip range
Safety Features: 4 x safety hang points Safety Agency Ratings: ETL listed to comply with UL1480, UL2043 and CSA60065. Suitable for use in air handling spaces per NFPA 70 and NFPA 90. Face-Only / Back Can Options: D10-FO Face-Only Assembly D10-BC Back Can Required Accessories: Electronic high pass filter Supplied Accessories: C-Ring supporting plate, tile support bridge rails, grille, paint mask, cut-out template, flat screwdriver Optional Accessories: D10-NCB New Construction Bracket Dimensions—Width: Depth: 15.197 inches (386 mm) bezel diameter 9.938 inches (252.4 mm) can depth Cutout Diameter: 14.125 inches (359 mm)	Grille:	Powder coated steel with safety line, white finish, paintable
Safety Agency Ratings: ETL listed to comply with UL1480, UL2043 and CSA60065. Suitable for use in air handling spaces per NFPA 70 and NFPA 90. Face-Only / Back Can Options: D10-FO Face-Only Assembly D10-BC Back Can Required Accessories: Electronic high pass filter Supplied Accessories: C-Ring supporting plate, tile support bridge rails, grille, paint mask, cut-out template, flat screwdriver Optional Accessories: D10-NCB New Construction Bracket Dimensions—Width: Depth: Depth: 15.197 inches (386 mm) bezel diameter 9.938 inches (252.4 mm) can depth Cutout Diameter: 14.125 inches (359 mm)	Baffle:	Reflex loaded UL 94V-0 rated ABS
Suitable for use in air handling spaces per NFPA 70 and NFPA 90. Face-Only / Back Can Options: D10-FO Face-Only Assembly D10-BC Back Can Required Accessories: Electronic high pass filter C-Ring supporting plate, tile support bridge rails, grille, paint mask, cut-out template, flat screwdriver Optional Accessories: D10-NCB New Construction Bracket Dimensions—Width: Depth: Depth: D10-NCB New Construction Bracket 15.197 inches (386 mm) bezel diameter 9.938 inches (252.4 mm) can depth Cutout Diameter: 14.125 inches (359 mm)	Safety Features:	4 x safety hang points
D10-BC Back Can Required Accessories: Electronic high pass filter Supplied Accessories: C-Ring supporting plate, tile support bridge rails, grille, paint mask, cut-out template, flat screwdriver Optional Accessories: D10-NCB New Construction Bracket Dimensions—Width: Depth: 15.197 inches (386 mm) bezel diameter 9.938 inches (252.4 mm) can depth Cutout Diameter: 14.125 inches (359 mm)	Safety Agency Ratings:	
Supplied Accessories: C-Ring supporting plate, tile support bridge rails, grille, paint mask, cut-out template, flat screwdriver Optional Accessories: D10-NCB New Construction Bracket Dimensions—Width: 15.197 inches (386 mm) bezel diameter 9.938 inches (252.4 mm) can depth Cutout Diameter: 14.125 inches (359 mm)	Face-Only / Back Can Options:	
Optional Accessories: D10-NCB New Construction Bracket Dimensions—Width: 15.197 inches (386 mm) bezel diameter 9.938 inches (252.4 mm) can depth Cutout Diameter: 14.125 inches (359 mm)	Required Accessories:	Electronic high pass filter
Dimensions—Width: Depth: 15.197 inches (386 mm) bezel diameter 9.938 inches (252.4 mm) can depth Cutout Diameter: 14.125 inches (359 mm)	Supplied Accessories:	C-Ring supporting plate, tile support bridge rails, grille, paint mask, cut-out template, flat screwdriver
Depth: 9.938 inches (252.4 mm) can depth Cutout Diameter: 14.125 inches (359 mm)	Optional Accessories:	D10-NCB New Construction Bracket
Weight: 23.1 lbs (10.5 kg)	Cutout Diameter:	14.125 inches (359 mm)
	Weight:	23.1 lbs (10.5 kg)

NOTES

- 1. Sensitivity: Half space pink noise measurement at 6 ft (1.8 m) at 10% power; extrapolated to 1 meter and an input of 2.83 volts RMS.
- 2. Watts: All wattage figures are calculated using the rated nominal impedance.
- 3. Frequency response and sensitivity are half-space measurements.

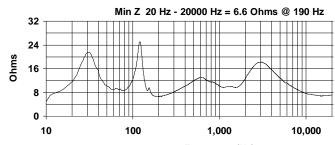
D SERIES TWO-WAY 10-INCH HIGH OUTPUT CEILING MOUNT LOUDSPEAKER

FREQUENCY RESPONSE



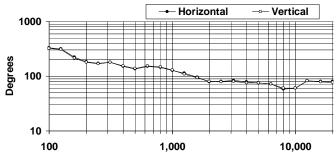
IMPEDANCE

Frequency (Hz)



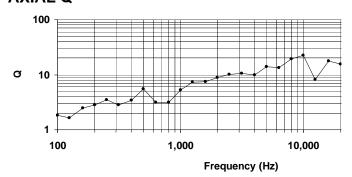
BEAMWIDTH

Frequency (Hz)

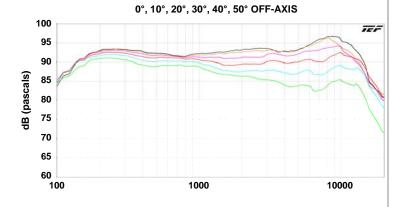


AXIAL Q

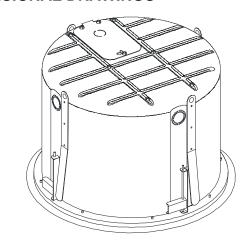
Frequency (Hz)

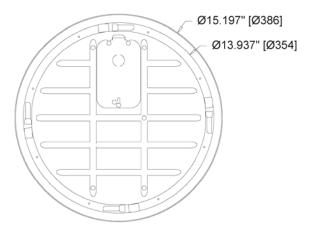


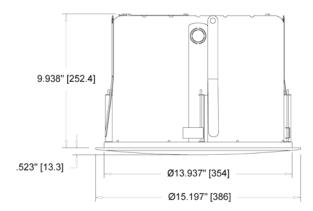
DISPERSION DEVIATION

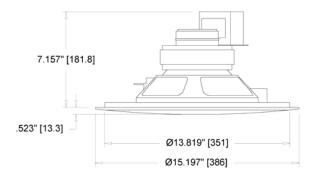


DIMENSIONAL DRAWINGS



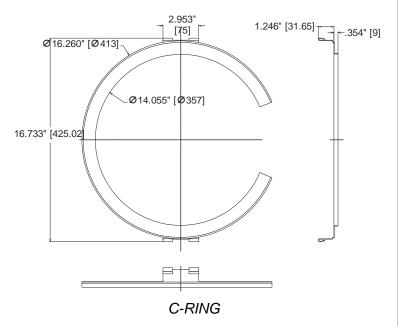


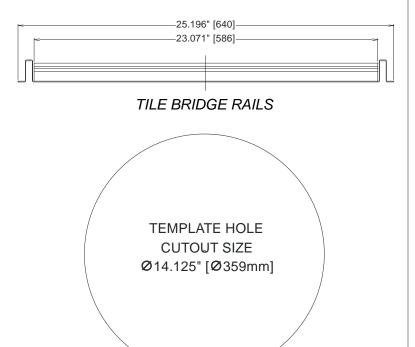




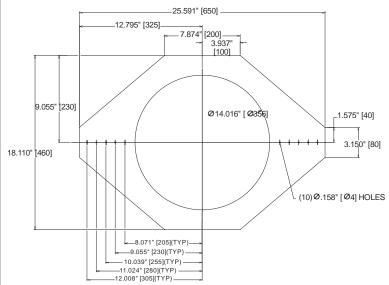
D10-FO Face-Only Assembly

INCLUDED ACCESSORIES





OPTIONAL ACCESSORIES



NEW CONSTRUCTION BRACKET



ARCHITECTURAL SPECIFICATIONS

The loudspeaker system shall be a two-way, full-range ceiling mount system with a 10-inch low frequency transducer with patented Carbon Ring Cone Technology™ and a coaxially mounted 1.25-inch exit high frequency compression driver. The drivers shall be connected to an integral crossover with a crossover frequency of 1 kHz, with a self-resetting solid state circuit breaker for driver protection.

The loudspeaker baffle assembly (part no. D10-FO), or face-only, of the loudspeaker system shall be available without the back can for installations where the back cans are pre-installed and the loudspeaker baffle is inserted at a later date. The paintable loudspeaker baffle shall be constructed of UL 94V-0 rated ABS material and include Twist-Assist™ face retainer tabs for easy insertion into the back cans. A paintable steel grille with a durable white powder coat finish shall be included.

The back can provided with the ceiling loudspeaker system, or sold separately as part no. D10-BC, shall be constructed of corrosion-resistant zinc plated steel featuring spring loaded Drop-Stop™ installation assistant tabs. The back can shall include a recessed termination box with a removable locking connector with screw terminals for secure wire termination with "loop through" ability. Strain relief will be provided by a clamping mechanism for use with plenum rated cable or conduit.

The system shall have an amplitude response of 75 Hz to 20 kHz (+/- 5dB) and a low impedance (8 ohm) input capability of 40V RMS. The sensitivity at 1W/1m shall be 98 dB (100 Hz to 12.5 kHz, 1/3 octave bands). The loudspeaker system shall have a conical coverage pattern of 100 degrees from 500 Hz to 6 kHz. The nominal system impedance shall be 8 ohms (in low impedance setting).

The system shall be equipped with a 200W high performance autoformer for use in 70.7V or 100V distributed audio systems, with 200W, 100W, 50W and 25W taps available in 70.7V distributed systems (200W, 100W and 50W taps available in 100V distributed systems). An easily accessible front-face tap selector switch located on the front baffle, which is concealed by the supplied removable grille, shall be available for selecting autoformer and low impedance settings.

A snap-on C-Ring supporting plate and two tile support bridge rails shall be included. The loudspeaker system shall have a bezel diameter of 15.197 inches (386 mm), a can depth of 9.938 inches (252.4 mm) and weigh 23.1 lbs (10.5 kg). There shall be available an optional New Construction Bracket for installing the loudspeaker system in new construction before drywall or plaster is put into place.

The system shall be ETL listed to comply with UL1480, UL2043 and CSA60065 and suitable for use in air handling spaces per NFPA70 and NFPA90.