

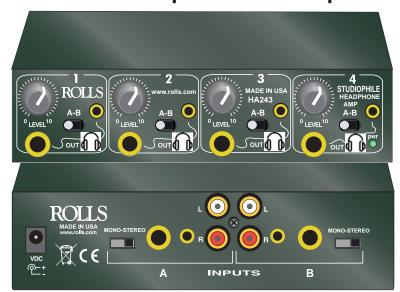
WARNING: THE MINIMUM HEADPHONE IMPEDANCE FOR THE HA243 IS 8 OHMS. THE MAXIMUM HEADPHONE IMPEDANCE IS 1000 OHMS. IF YOU CONNECT AND USE THE HA243 WITH A LOWER HEADPHONE IMPEDANCE THAN LISTED ABOVE YOU WILL DAMAGE THE UNIT AND POSSIBLY OTHER EQUIPMENT THAT IS CONNECTED TO THE HA243.





ROLLS

HA243 Stereo Headphone Amplifier



SPECIFICATIONS

Input Impedance: 10K Ohms unbalanced

Max Input Level: +26 dBV

Input Connectors: RCA, 1/4" and 3.5mm for both A and B inputs

Outputs: 4: 1/4" TRS Stereo jacks

4: 1/8" (3.5 mm) TRS Stereo jacks

Max Gain: 20 dB/Channel

Output Power: 326 mW/side, 652 mW/Channel (@ 62 Ohms)

Frequency Response: 20 Hz - 20 kHz +/- 3 db

 S/N Ratio:
 92 dB

 THD:
 <.008%</td>

 IMD:
 <.008%</td>

Phase Shift (In to Out): less than 10 deg.
Slew Rate: 2 V per microsecond

Crosstalk: - 65 dB Power VDC Weight: 1.6 lbs

Size: 6.75" x 1.75" x 4.75" Headphone impedance: 8 Ohms to 1000 Ohms

INTRODUCTION

Thank you for your purchase of the Rolls HA243 Stereo Headphone Amplifier. This unit was designed to provide years of dependable service. Please read this manual carefully to ensure proper operation.

The HA243 is a four-channel headphone amplifier with a variety of input options. Including an A-B selector switch for each channel. Both 1/4" and 1/8" stereo output jacks for each channel. RCA, 1/4" and 1/8" stereo inputs for A and B inputs that can be switched to mono.

INSPECTION

Unpack and inspect the HA243 box and package.

If obvious physical damage is noticed, contact the carrier immediately to make a damage claim. We suggest saving the shipping carton and packing materials for safely transporting the unit in the future.

WARRANTY

For complete Warranty information and registration, please visit our website; www.rolls. com. Click on the REGISTER YOUR WARRANTY HERE line. Or, complete the Warranty Registration Card and return it to the factory.

NOTE: THIS MANUAL ASSUMES THE USER HAS A WORKING KNOWLEDGE OF AUDIO ELECTRONICS, BALANCED AND UNBALANCED CONNECTIONS, AND PROPER SIGNAL LEVEL SETTING.

WARNING

USING THIS PRODUCT AT EXCESSIVE VOLUMES CAN CAUSE PERMANENT HEARING DAMAGE.

USE AS LOW A VOLUME AS POSSIBLE

In order to use this system safely, avoid prolonged listening at excessive sound pressure levels. Please use the following guidelines established by the Occupational Safety Health Administration (OSHA) on maximum time exposure to sound pressure levels before hearing

damage occurs.

90 dB SPL at 8 hours
95 dB SPL at 4 hours
100 dB SPL at 2 hours
105 dB SPL at 1 hour
110 dB SPL at 1/2 hour
115 dB SPL at 15 minutes
120 dB SPL - avoid or damage may occur

FRONT PANEL




OUT: 1/4" and 1/8" (3.5mm) Tip-Ring-Sleeve stereo jacks for connection to a standard pair of headphones.

LEVEL: Controls the amount of output signal from the indicated channel.

A-B: Selects between the A or B inputs on the back of the unit.

PWR LED: Indicates that the HA243 is connected to the power supply and is on.

REAR PANEL

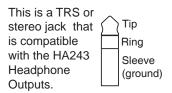


POWER: For connection to a Rolls VDC power supply ONLY!!!

A INPUTS: 1/4", 1/8" or RCA inputs. B INPUTS: 1/4", 1/8" or RCA inputs.

MONO-STEREO: Select for the type of input you are using. The channels are independent of each other so you can use one channel in mono and the other in stereo.

CAUTION: Plugging a mono 1/4" or 1/8" TS plug into the Headphone Outputs on the front or rear of the HA243 will cause permanent damage to the unit because one side would be shorted to ground. **Never plug a mono plug into any of the Headphone Outputs THE HA243 WILL BE PERMANENTLY DAMAGED.**



This is a MONO jack and should never be plugged into the Headphone Output of a HA243.

