

### **Key Features**

- Concert-quality sound New Bose® patented technologies combine to provide audio quality equaling that of the best concert-sound systems, in a fixed-installation format
- RoomMatch® waveguide technology 5 vertical and 4 horizontal coverage pattern choices allow arrays to direct sound precisely to desired listening areas, improving audio quality by reducing unwanted acoustic reflections
- Progressive directivity arrays A new class of curvilinear array in which the coverage and directivity index of each module is selected to optimize room coverage and system efficiency
- Continuous-arc diffraction-slot (CADS) manifold Proprietary Bose design provides interference-free acoustic summation of 6 compression drivers and acoustically equal spacing of diffraction slots across multiple modules
- Bose EMB2 and LF10 drivers Patented new Bose transducers combine to deliver the vocal clarity of 3-way systems with the improved polar response typical of 2-way systems



#### **Product Overview**

RoomMatch® RM12020 array module delivers superb audio quality for fixed-installations in almost any room size, shape, acoustic requirement or budget. Overcoming the acoustic limitations of both line array and point-source conventional designs, RoomMatch® modules form a new class of curvilinear array that allows seamless audio quality, with consistent front-to-back and side-to-side tonal

#### **Technical Specifications**

| recinical opeci                            | incations   |                              |                              |                              |  |  |  |
|--|---|------------------------------|------------------------------|------------------------------|--|--|--|
| System Performance                         |   |                              |                              |                              |  |  |  |
| Frequency Response (+/-3 dB) <sup>1</sup>  | 60 Hz - 16 kHz  |                              |                              |                              |  |  |  |
| Frequency Range (-10 dB) <sup>1</sup>      | 55 Hz - 16 kHz  |                              |                              |                              |  |  |  |
| Recommended High-Pass Filter               | 50 Hz with minimum 24 dB / octave (4th order) slope   |                              |                              |                              |  |  |  |
| Nominal Coverage Pattern (H x V)           | 120° H x 20° V  |                              |                              |                              |  |  |  |
| Recommended Crossover Frequency            | 550 Hz (acoustic, active, external DSP)   |                              |                              |                              |  |  |  |
|  | Low Frequency   |                              | High Frequency               |                              |  |  |  |
| Long-Term Power Handling <sup>2</sup>      | 500 W (2000 W peak)   |                              | 150 W (600 W peak)           |                              |  |  |  |
| Nominal Impedance                          | 4 Ω   |                              | 8 Ω                          |                              |  |  |  |
|  | LF No EQ  | LF With EQ                   | HF No EQ                     | HF With EQ                   |  |  |  |
| Sensitivity (SPL / 1 W @ 1 m) <sup>3</sup> | 94 dB SPL   | 93 dB SPL                    | 107 dB SPL                   | 101 dB SPL                   |  |  |  |
| Maximum SPL @ 1 m <sup>4</sup>             | 121 dB SPL (127 dB SPL peak)  | 120 dB SPL (126 dB SPL peak) | 129 dB SPL (135 dB SPL peak) | 123 dB SPL (129 dB SPL peak) |  |  |  |
| Transducers                                |   |                              |                              |                              |  |  |  |
| Driver Compliment                          | HF: 6 x Bose EMB2 extended mid-band high frequency compression drivers (2-inch voice coil) LF: 2 x Bose LF10 ultra-linear 10-inch woofers (3-inch voice coil) |                              |                              |                              |  |  |  |
| Physical                                   |   |                              |                              |                              |  |  |  |
| Enclosure                                  | Baltic birch plywood, engineered plastics, and steel frame  |                              |                              |                              |  |  |  |
| Finish                                     | Two-part spray polyurethane coating on plywood, black   |                              |                              |                              |  |  |  |
| Grille                                     | 19-gauge (1.0 mm) perforated steel, powder-coated finish, black   |                              |                              |                              |  |  |  |
| Environmental                              | Indoor use only   |                              |                              |                              |  |  |  |
| Connectors                                 | Two (2) parallel-wired NL4 Neutrik® Speakon® connectors   |                              |                              |                              |  |  |  |
| Suspension / Mounting                      | Integrated side-plate rigging hardware; optional array frame accessories  |                              |                              |                              |  |  |  |
| Dimensions                                 | 20.0" H x 39.1" W x 23.6" D (509 mm x 993 mm x 598 mm)  |                              |                              |                              |  |  |  |
| Net Weight                                 | 123 lb (55.8 kg)  |                              |                              |                              |  |  |  |
| Shipping Weight                            | 180 lb (81.6 kg) - approximate with pallet  |                              |                              |                              |  |  |  |
| Product Code                               |   |                              |                              |                              |  |  |  |
| Black                                      | 626425-9960   |                              |                              |                              |  |  |  |
|  |   |                              |                              |                              |  |  |  |

#### Footnotes:

- Frequency response and range measured on-axis with recommended active EQ in an anechoic environment.
   Power handling tested using pink noise filtered to meet IEC 268-5, 6 dB crest factor, 100 hours, with recommende
   Sensitivity measured in free field (no boundary-loading gain) with recommended active EQ, referenced to 1W/1m.
- 4 Maximum SPL calculated from sensitivity and power handling specifications, exclusive of power compression

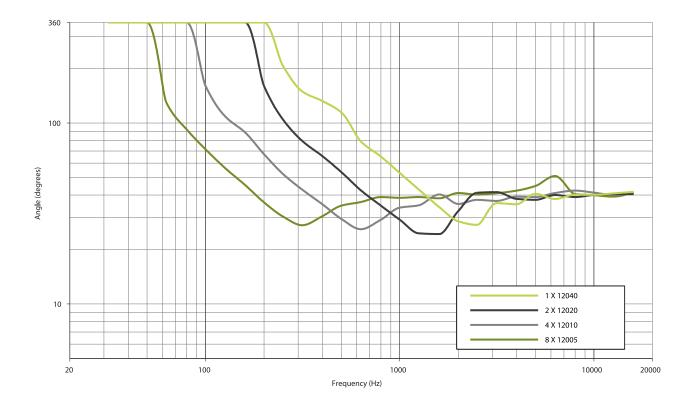




## Multi-Module Performance, LF Section

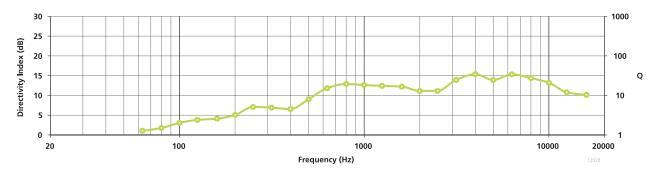
| Array Configuration                    |            |            |      |      |
|--|------------|------------|------|------|
| Total Nominal Vertical Coverage Angle  | 40°        | 80°        | 120° | 160° |
| Number of Modules in Array             | 2          | 4          | 6    | 8    |
| Total Power Handling, Array LF Section | 1000 W     | 2000 W     |      |      |
| 50 Hz High-Pass                        |            |            |      |      |
| Array LF Sensitivity                   | 96 dB SPL  | 98 dB SPL  |      |      |
| Maximum Array SPL @ 1 m, continuous    | 126 dB SPL | 131 dB SPL |      |      |
| Maximum Array SPL @ 1 m, peak          | 132 dB SPL | 137 dB SPL |      |      |
| Maximum Array SPL @ 16 m               | 102 dB SPL | 107 dB SPL |      |      |
| 80 Hz High-Pass                        |            |            |      |      |
| Array LF Sensitivity                   | 97 dB SPL  | 99 dB SPL  |      |      |
| Maximum Array SPL @ 1 m, continuous    | 127 dB SPL | 132 dB SPL |      |      |
| Maximum Array SPL @ 1 m, peak          | 133 dB SPL | 138 dB SPL |      |      |
| Maximum Array SPL @ 16 m               | 103 dB SPL | 108 dB SPL |      |      |

### **Multi-Module Vertical Beamwidth**

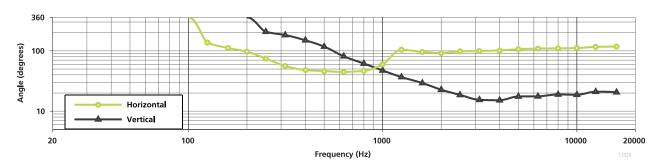




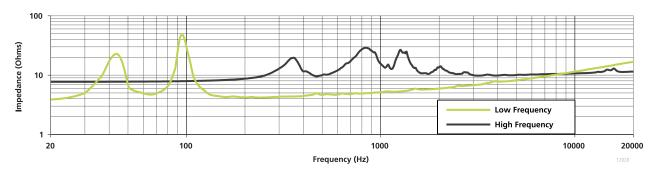
## **Directivity Index and Q**



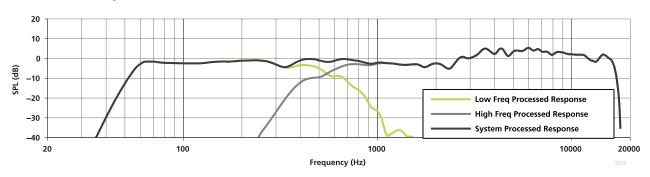
### **Beamwidth**



## **Impedance**



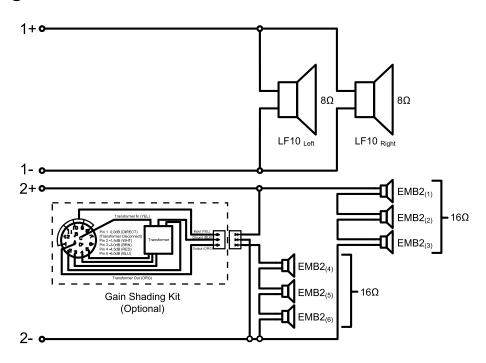
### **On-Axis Response**



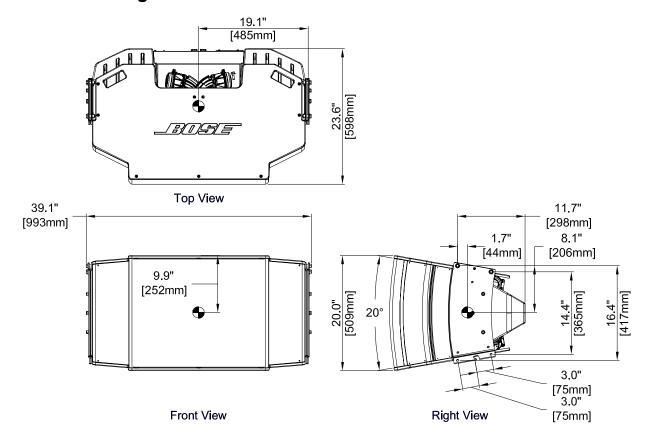




### **Wiring Diagram**



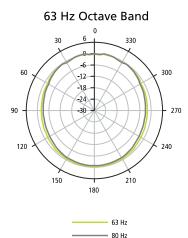
### **Mechanical Diagrams**

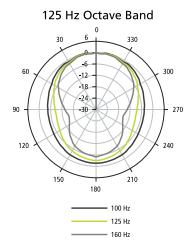


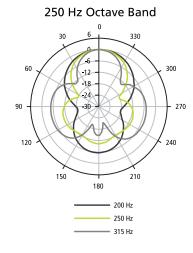


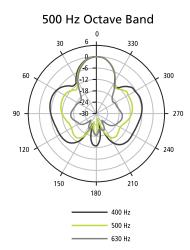
# BUSE

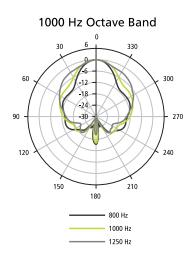
#### **Horizontal Plots**

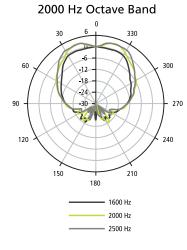


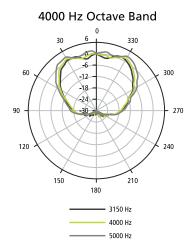


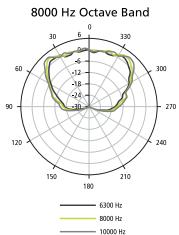


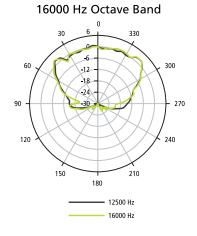






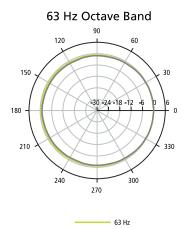




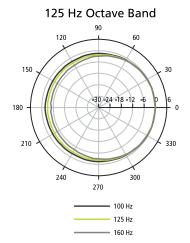


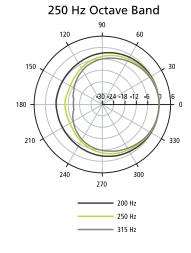
# BUSE

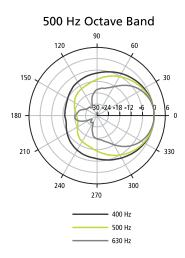
#### **Vertical Plots**

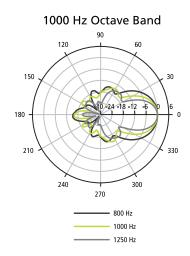


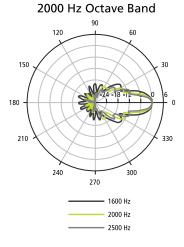
— 80 Hz

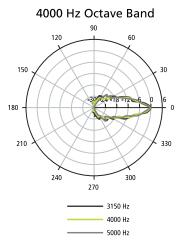


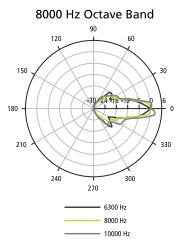


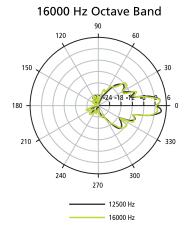














# Architects' and Engineers' Specifications

The 2-way, full-range array module loudspeaker shall contain six (6) 2-inch titanium-diaphragm compression drivers mounted to a continuous-arc diffraction-slot manifold. The manifold will provide acoustic summation that is free from significant peaks or dips in response, from 500 Hz to 16 kHz, and exit into a constant-directivity waveguide with effective pattern control to approximately 1 kHz. The low-frequency section shall contain two (2) 10-inch cone transducers with 3-inch voice coils, with each woofer contained in a separate vented enclosure. The array module will require external, active digital signal processing for transducer crossover and frequency response equalization.

The array module loudspeaker shall meet the following performance specifications: On-axis system frequency response shall be 60 Hz to 16 kHz (+/- 3 dB) with recommended crossover and active equalization. The low-frequency sensitivity shall be 93 dB SPL in free field with 1 W input and be capable of producing peak output of 126 dB SPL on axis at 1 meter, with recommended equalization. The high-frequency sensitivity shall be 101 dB SPL in free field with 1 W input and be capable of producing peak output of 129 dB SPL on axis at 1 meter, with recommended equalization. The low-frequency section shall have a long-term power handling rating of 500 W and a nominal input impedance of 4 ohms. The high-frequency section shall have a long-term power handling rating of 150 W and a nominal input impedance of 8 ohms. Power handling will be rated using IEC 268-5 pink noise, 6-dB crest factor, for 100 hours, with recommended EQ. The nominal coverage pattern shall be 120° horizontal and 20° vertical.

The array module loudspeaker shall be constructed of 11-ply Baltic birch plywood, protected by a polyurethane coating, for top and bottom waveguide sections, engineered-plastic composites for the woofer enclosures, and steel spar beams connecting the integral side-plate steel rigging hardware. The rigging hardware shall support up to 8 similar array module loudspeakers with a 10:1 Safety Factor. The woofer and waveguide sections will be protected by separate 19-gauge (1.0 mm) perforated steel grilles with powder-coated finish. Input connectors shall be two (2) parallel-wired Neutrik® NL4 Speakon® connectors. The finish will be black (paintable).

Loudspeaker dimensions shall be 20.0 x 39.1 x 23.6 in (509 x 993 x 598 mm) and net weight shall be 123 lb (55.8 kg).

The 2-way, full-range array module loudspeaker shall be the Bose® RoomMatch® RM12020.

#### **Additional Notes**

- Environment: Measured at 10 m. Responses are timewindowed and processed to eliminate room effects, approximating an anechoic environment
- Beamwidth: 1/3 octave band smoothed beamwidth of single module measured at 10 m. Angle determined as -6dB point from the peak
- On-Axis Response: 1/10 octave band smoothed response with recommended active EQ
- Horizontal/Vertical Plots: 1/3 octave band smoothed polar responses with recommended active EQ applied to the module
- Multi-Module Vertical Beamwidth: 1/3 octave band smoothed beamwidth of an array simulated in the far field.
   Angle determined as -6dB point from the peak
- Array LF Sensitivity: On axis SPL of an array with 1
  W input for the entire array LF section. Simulated using
  Modeler® software at 16 m and referenced to 1 m
- Maximum Array SPL @ 1 m: Maximum SPL calculated from sensitivity and power handling specifications, exclusive of power compression

All information subject to change without notice.

\* 2015 Bose Corporation
All trademarks are those of their respective owners.

