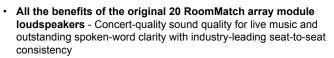
RoomMatch® RM286020 and RM602820 asymmetrical array modules Key Features



- 22 different horizontally asymmetrical coverage patterns Improves sound quality by reducing side-wall reflections in many room shapes
- Industry's only large-format asymmetrical waveguides Pattern control down to 800 Hz to improve vocal clarity and intelligibility
- Asymmetrical patterns improve stereo soundstage effects -Particularly when used in long, narrow rooms
- Simplifies installation for many room shapes Provides consistent seat-to-seat coverage without the need to "yaw-in" array aiming



Π

 \cap

HNICAL DATA SH

 \square



Product Overview

RoomMatch asymmetrical array modules add to existing RoomMatch full-range modules to provide 22 modules with horizontally asymmetrical coverage patterns. For many room shapes, asymmetrical coverage patterns improve sound quality by reducing side-wall reflections without the need to "yaw in" array aiming. Additionally, asymmetrical coverage patterns provide enhanced stereo soundstage when used in left/right pairs, or true left/center/right systems, for many venue shapes.

Technical Specifications

•							
Single Module Performance							
Frequency Response (+/-3 dB) ¹	60 Hz - 16 kHz						
Frequency Range (-10 dB)	55 Hz - 16 kHz						
Recommended High-Pass Protection Filter	50 Hz with minimum 24-dB / octave (4th order) slope						
Nominal Coverage Pattern (H x V) ²	28°+60° x 20° or 60°+28° x 20°						
Recommended Crossover Frequency	550 Hz (acoustic, active, e	external DSP)					
	Low Frequency		High Frequency				
Long-Term Power Handling ³	500 W (2000 W peak)		(I)	150 W (600 W peak)			
Nominal Impedance	4 Ω		8 Ω				
	LF No EQ	LF With EQ	HF No EQ	HF With EQ			
Sensitivity (SPL / 1 W @ 1 m)	94 dB	93 dB	109 dB	104 dB			
Maximum SPL @ 1 m ⁴	121 dB	120 dB	131 dB	126 dB			
Calculated Maximum SPL @ 1 m, peak	127 dB	126 dB	137 dB	132 dB			
Transducers							
Low Frequency	2 x Bose® LF10 high-excu	rsion 10-inch woofers (3-inch voice	e coil)				
High Frequency	6 x Bose EMB2 extended-midrange compression driver (2-inch voice coil)						
Physical							
Enclosure	Baltic birch plywood, engir	neered plastics and steel frame					
Finish	Baltic birch plywood, engineered plastics and steel frame Two-part spray polyurethane coating on plywood, black						
Grille	19-gauge (1.0 mm) perfora	x Bose® LF10 high-excursion 10-inch woofers (3-inch voice coil) x Bose EMB2 extended-midrange compression driver (2-inch voice coil) altic birch plywood, engineered plastics and steel frame wo-part spray polyurethane coating on plywood, black 9-gauge (1.0 mm) perforated steel, powder-coated finish, black ndoor use only wo (2) parallel-wired Neutrik® Speakon NL4 connectors ttegrated side-plate rigging hardware; optional array frame accessories					
Environmental	Indoor use only						
Connectors	Two (2) parallel-wired Neutrik® Speakon NL4 connectors						
Suspension / Mounting	Integrated side-plate rigging hardware; optional array frame accessories						
Dimensions	20" H x 39.1" W x 23.6" D (509 mm H x 993 mm W x 598 mm D)						
Net Weight	123 lb (55.8 kg)						
Shipping Weight	180 lbs (81.6 kg) - approxi	180 lbs (81.6 kg) - approximate with wood pallet					
Product Code							
	RoomMatch® 286020		RoomMatch® 602820				
Black	626425-2960		626425-9260				

Footnotes:

1 Frequency response and range measured on-axis with passive crossover in an anechoic environment.

Left-of-center angle + right-of-center horizontal angles (stage view) x vertical angles (stage pairs reverse horizontal angles). Bose extended-lifecycle test using pink noise filtered to meet IEC268-5, 6-dB crest factor, 500-hour full-power duration.

4 Maximum SPL calculated from sensitivity and power handling specifications, exclusive of power compression.

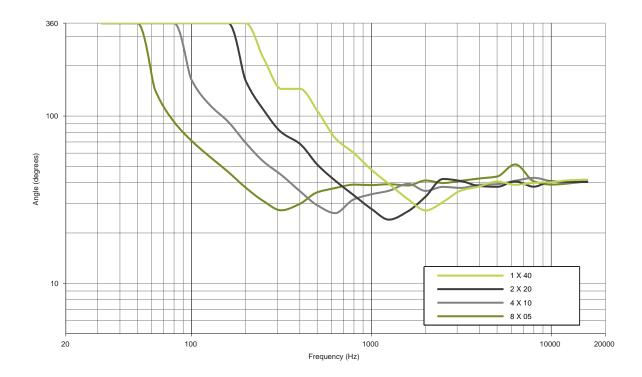




Multi-Module Performance, LF Section

Array Configuration				
Total Nom inal Vertical Coverage Angle	40°	80°	120°	160°
Number of Modules in Array	2	4	6	8
Total Power Handling, Array LF Section	1000 W	2000 W		
50 Hz High-Pass				
Array LF Sensitivity	96 dB SPL	98 dB SPL		
Maximum Array SPL @ 1 m, continuous	126 dB SPL	131 dB SPL		
Maximum Array SPL @ 1 m, peak	132 dB SPL	137 dB SPL		
Maximum Array SPL @ 16 m	102 dB SPL	107 dB SPL		
80 Hz High-Pass				
Array LF Sensitivity	97 dB SPL	99 dB SPL		
Maximum Array SPL @ 1 m, continuous	127 dB SPL	132 dB SPL		
Maximum Array SPL @ 1 m, peak	133 dB SPL	138 dB SPL		
Maximum Array SPL @ 16 m	103 dB SPL	108 dB SPL		

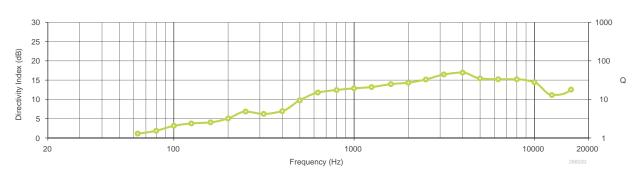
Multi-Module Vertical Beamwidth



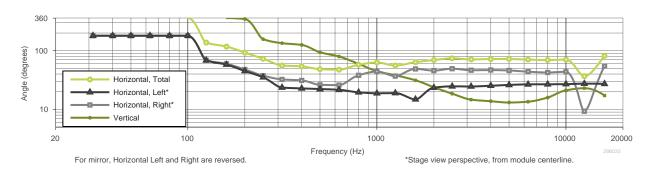


RoomMatch® RM286020 and RM602820 asymmetrical array modules

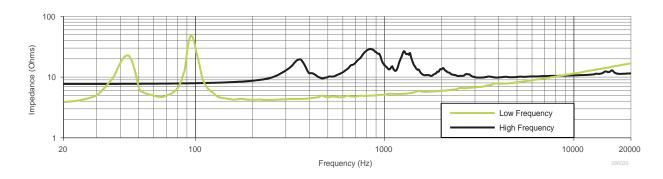
Directivity Index and Q



Beamwidth



Impedance



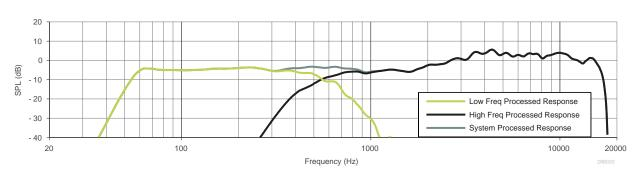


Π

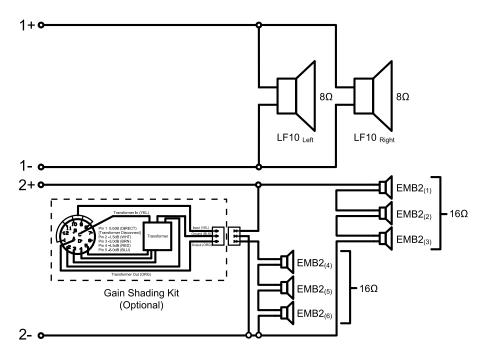
CHNICAL DATA SHE



On-Axis Response



Wiring Diagram



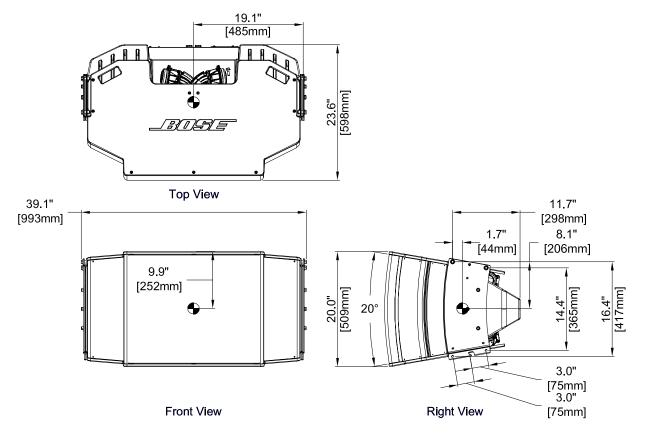




4 OF 8 pro.Bose.com

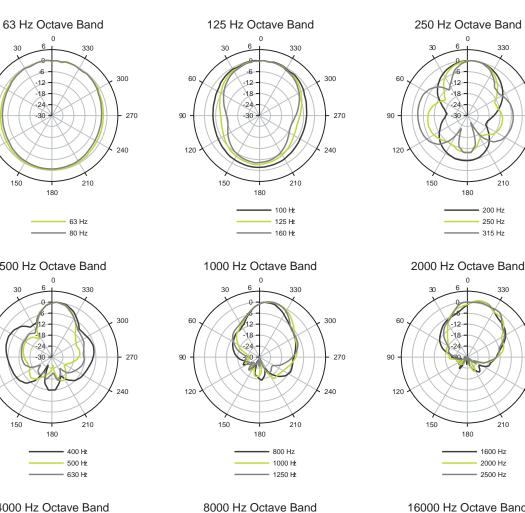
RoomMatch® RM286020 and RM602820 asymmetrical array modules

Mechanical Diagrams

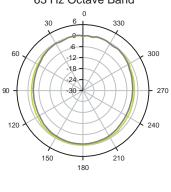




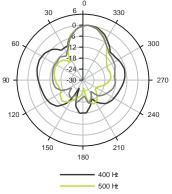
5 OF 8 pro.Bose.com



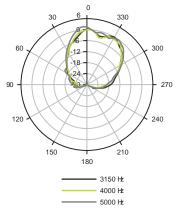
RoomMatch® RM286020 and **RM602820** asymmetrical array modules Horizontal Plots

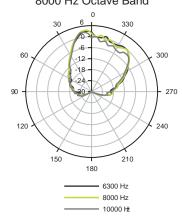


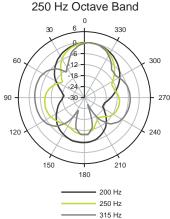
500 Hz Octave Band

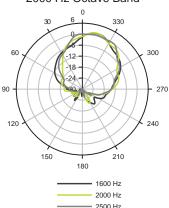


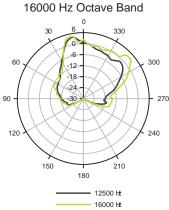








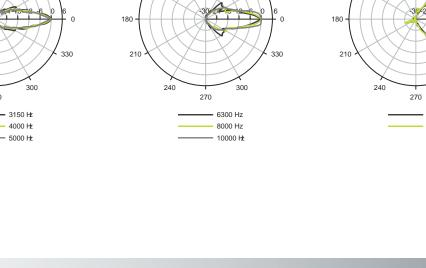


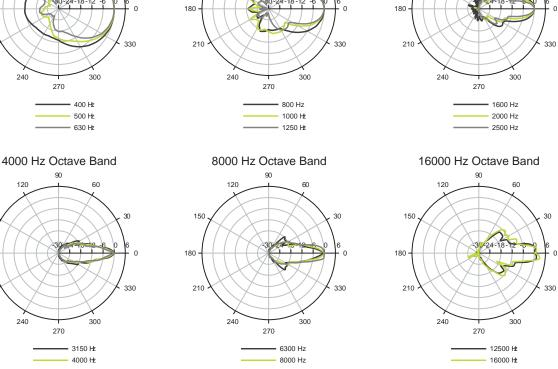


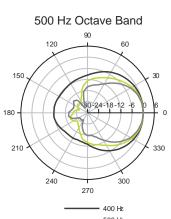












RoomMatch® RM286020 and

Λ

asymmetrical array modules Vertical Plots

30-24-18-12 -6

63 Hz Octave Band

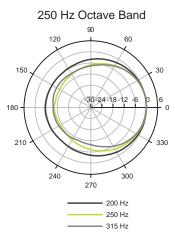
RM602820

— 80 Hz

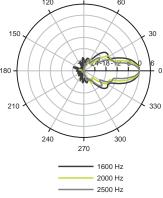
63 Hz

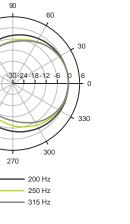
125 Hz Octave Band 30-24-18-12 -6 c 100 Hz - 125 Hz — 160 Hz

1000 Hz Octave Band



2000 Hz Octave Band







Π

OF 8 pro.Bose.com

RoomMatch® RM286020 and RM602820 asymmetrical array modules Architects' and Engineers' Add Specifications

The 2-way, full-range array module loudspeaker shall contain six (6) 2-inch titanium-diaphragm compression drivers mounted to a continuous-arc diffraction-slot manifold. The manifold will provide acoustic summation that is free from significant peaks or dips in response, from 500 Hz to 16 kHz, and exit into a constant-directivity waveguide with effective pattern control to approximately 1 kHz. The low-frequency section shall contain two (2) 10-inch cone transducers with 3-inch voice coils, with each woofer contained in a separate vented enclosure. The array module will require external, active digital signal processing for transducer crossover and frequency response equalization.

The array module loudspeaker shall meet the following performance specifications: On-axis system frequency response shall be 60 Hz to 16 kHz (+/- 3 dB) with recommended crossover and active equalization. The low-frequency sensitivity shall be 93 dB SPL in free field with 1 W input and be capable of producing peak output of 126 dB SPL on axis at 1 meter, with recommended equalization. The high-frequency sensitivity shall be 104 dB SPL in free field with 1 W input and be capable of producing peak output of 132 dB SPL on axis at 1 meter, with recommended equalization. The low-frequency section shall have a long-term power handling rating of 500 W and a nominal input impedance of 4 ohms. The high-frequency section shall have a long-term power handling rating of 150 W and a nominal input impedance of 8 ohms. Power handling will be rated using IEC 268-5 pink noise, 6-dB crest factor, for 100 hours, with recommended EQ. The nominal coverage pattern shall be 28°+60° horizontal x 20° vertical or 60° +28° horizontal x 20° vertical as required.

The array module loudspeaker shall be constructed of 11-ply Baltic birch plywood, protected by a polyurethane coating, for top and bottom waveguide sections, engineered-plastic composites for the woofer enclosures, and steel spar beams connecting the integral side-plate steel rigging hardware. The rigging hardware shall support up to 8 similar array module loudspeakers with a 10:1 Safety Factor. The woofer and waveguide sections will be protected by separate 19-gauge (1.0 mm) perforated steel grilles with powder-coated finish. Input connectors shall be two (2) parallel-wired Neutrik® NL4 Speakon® connectors. The finish will be black (paintable).

Loudspeaker dimensions shall be $20.0 \times 39.1 \times 23.6$ in (509 x 993 x 598 mm) and net weight shall be 123 lb. (55.8 kg).

The 2-way, full-range array module loudspeaker shall be the Bose® RoomMatch® RM286020 or RM602820 as required.

Additional Notes

Environment: Measured at 10 m. Responses are timewindowed and processed to eliminate room effects, approximating an anechoic environment

3/1/57

- Beamwidth: 1/3 octave band smoothed beamwidth of single module measured at 10 m. Angle determined as -6dB point from the peak
- On-Axis Response: 1/10 octave band smoothed response with recommended active EQ
- Horizontal/Vertical Plots: 1/3 octave band smoothed polar responses with recommended active EQ applied to the module
- Multi-Module Vertical Beamwidth: 1/3 octave band smoothed beamwidth of an array simulated in the far field. Angle determined as -6dB point from the peak
- Array LF Sensitivity: On axis SPL of an array with 1 W input for the entire array LF section. Simulated using Modeler® software at 16 m and referenced to 1 m
- Maximum Array SPL @ 1 m: Maximum SPL calculated from sensitivity and power handling specifications, exclusive of power compression

All information subject to change without notice. ® 2013 Bose Corporation All trademarks are those of their respective owners.

