CM1001d-T In-Ceiling Subwoofer

Technical Information for System Engineers





Specifications: CM1001d-T

Tile bridge included

System Type	10-inch subwoofer, in-ceiling, ported (150-watt transformer for 25/70.7/100-volt or transformer bypass)		
Impedance (nominal) 1	4 ohm		
Sensitivity dB @ 2.83 V/1 m	92.0 dB		
Sensitivity dB @ 1 W/1 m ²	89.0 dB		
Frequency Response (- 3 dB) ³	55 Hz - 118 Hz		
Frequency Response (-10 dB) ³	41 Hz - 224 Hz		
Max. Program Power ⁴	300 w		
Max. Continuous Power RMS 5	150 w		
Max. Power SPL @ 1 m ⁶	111.0 dB		
Low-Frequency Driver	254 mm (10 in.) Polypropylene cone, butyl rubber surround		
Low-Frequency Voice Coil	35.0 mm (1.38 in.)		
Crossover Frequency	100 Hz		
Low-Pass Filter	6 dB per octave, 1st order		
Enclosure Material	Drawn steel backcan with ABS baffle		
Motor Board	N/A		
Grille	Powder coated steel with integrated ABS baffle		
Inputs	Four-pin, 5.08 mm Euroblock for individual or daisy chain		
	connection		
Colors	Black or white		
Backcan Height	316.5 mm (12.46 in)		
Visible Diameter	374.9 mm (14.76 in.)		
Visible Height	27.4 mm (1.08 in.)		
Mounting Hole Diameter	323.9 mm (12.75 in.)		
Min. Ceiling Thickness	6.4 mm (0.25 in.)		
Max. Ceiling Thickness	48.5 mm (1.91 in)		
Weight	12.3 kg (27.0 lb.)		
Shipping Weight	14.5 kg (32.0 lb.)		
Included accessories	Tile bridge, Euroblock connector, paint mask, restraint		
	cable		
Optional accessories	Pre-construction bracket (AC-CM8-PCB), junction box (AC-CMi-		
	JBOX)		
Packaging	One per box		
Regulatory - CE	Approved		
Regulatory - UL	UL 1480 (UEAY) and 2043 Approved		
RoHS	Approved		

- 1 Impedance listed per IFC 60268-5
- 2 1 W 1 m sensitivity determined using nominal
- 3 Frequency response measured in half or full space as dictated by speaker mounting configuration
- 4 Max program power is 3 dB above max continuous power
- 5 Continuous power rating, EIA-426-B test
- 6 Max output based on max continuous power
- Max useable SPL based on testing by NWAA Labs

Transformer Taps

70.7 V Output	100 V	Output	25 V	Output
150 W 111.0 dB	150 W	Output 111.0 dB	19 W	102.0 dB
75 W 108.0 dB	75 W	108.0 dB	9.5 W	99.0 dB
38 W 105.0 dB	38 W	105.0 dB		
19 W 102.0 dB			2.4 W	93.0 dB

Key Features

- One 10 inch (254 mm) polypropylene cone with a butyl rubber surround on a reinforced ABS baffle.
- High output (111 dB SPL) and maximum efficiency with an accentuated 70 Hz peak to maximize listener's low-frequency experience.
- Extra-large SoundTube-specific 12.9 liter steel DeepCan (12.46-inch depth) for quality bass response.
- Rapid-installation, blind-mount, fixedwing mounting mechanism with constanttension design affixing to ceiling thicknesses ranging from 0.25 inch (6.4 mm) to 1.91 inch (48.5 mm).
- Easy-access five-position tap switch for 25/70.7/100-volt and transformer bypass position.
- Steel grille with protective powder-coated finish for lasting durability plus a tool-free strap for easy installation.
- Baffle-mounted, flared and tuned port for maximum efficiency and frequency response.
- UL 1480 (UEAY) and 2043, CE (EMC Directive 89/366/EEC, EN55020, EN55013) approved.
- High-quality black or white painted finish. Custom colors available.
- Included accessories: Color-coded (purple) tile bridge, grille, UL-rated cover plate, fourpin Euroblock, paint shield and restraint cable.
- Optional accessories: Color-coded (purple) pre-construction bracket (AC-CM8-PCB), junction box (AC-CMi-JBOX).

Description

The CM1001d-T is a 10-inch, blind-mount, in-ceiling subwoofer tuned for maximum output and performance across the operating bandwidth. By incorporating a 10-inch polypropylene woofer and a butyl rubber surround in a tuned and ported enclosure, this speaker delivers maximum low-frequency response (41 Hz - 224 Hz, - 10 dB) and high SPL (111 dB). For added low-end punch, SoundTube has incorporated an oversized enclosure and tuned, flared port.

Mounting hardware is included and features a constant-tension fixed-wing mounting system with a 21-gauge "full-metal" steel tile bridge, ensuring rapid and secure installation in any sheetrock or drop-tile application. Restraint cable included for easier installation. For easy ordering, stocking and installation,

CM1001d-T In-Ceiling Subwoofer Technical Information for System Engineers



the CM1001d-T includes a color-coded (purple) tile bridge and ships with a five-position tap switch for 25-, 70.7- and 100-volt applications with transformer bypass position.

Applications

The CM1001d-T is a background to foreground subwoofer for installations where high quality, true bass response and rapid installation are critical variables. Aerobic rooms, retail, restaurants, nightclubs, hotels, bars, theme parks, arenas, ballrooms and churches are all ideal fits for the CM1001d-T. Because overall system design is a critical component of subwoofer integration, SoundTube recommends incorporating a DSP system with an active crossover to maximize the subwoofer integration and overall system performance. Tuning the system based on room acoustics and loudspeaker selection will result in smooth response and reduced subwoofer localization.

Patented SoundTube Technologies

SoundTube Entertainment and the MSE Audio Group constantly develop new technologies which enhance audio product performance. SoundTube Entertainment innovations are protected by multiple U.S. and international patents, which explicitly cover SoundTube dome, enclosure and dispersion technologies. The MSE Audio Group actively defends its patents in order to protect SoundTube resellers and end-users.

Technical Data and Specification Tools

Technical Data

SoundTube Entertainment strives to provide complete and effective technical information and data to dealers, engineers and designers. All data are available from SoundTube Entertainment or at www. soundtube.com and includes EASETM Data - 3-D polar plots.

Independent Data Acquisition and Verification

All data for SoundTube speakers are independently collected and verified by NWAA Labs (www.nwaalabs.com) using their proprietary MACH testing system. All data are collected and analyzed according to ASTM,

ISO and AES standards using EASERA, TEF and MLSSA. Full balloon data including both phase and magnitude is compiled into a variety of formats including EASE 4.x. GLL and CLF.

Architectural Specifications

The subwoofer shall consist of one 254 mm (10 in.) low-frequency transducer installed in a 12.9-liter ported enclosure. The transducer shall have a polypropylene cone with a butyl rubber surround. The speaker shall include a 150-watt transformer.

Performance specifications of a typical production unit shall be as follows: Usable frequency range shall extend from 41 Hz - 224 Hz, -10 dB. Maximum continuous output at 1 meter shall be at least 111 dB. The CM1001d-T subwoofer shall include a selectable 25-, 70.7-, 100-volt tap switch and transformer bypass position. Rated power capacity of the components and network shall be at least 150 watts continuous RMS and conform to EIA-426-B testing.

The backcan shall be constructed of galvanized steel with a UL 94 V(0) flame-rated ABS baffle. The grille shall be constructed of powder-coated steel. Packaged complete with UL-rated conduit cover plate, colorcoded tile bridge (to match color-coded backcan label), grille, and paint shield, the integrated in-ceiling subwoofer is engineered for high performance and rapid installation in plenum spaces. The speaker incorporates a secondary attachment point for added security, or code satisfaction where required.

Installation for the speaker shall be by two-screw, blind-mount, constant-tension, fixed-winged assembly and shall attach to ceiling thicknesses ranging from 6.4 mm (0.25 in.) to 48.5 mm (1.91 in.). The external wiring input connector shall be a four-pin, 5.08 mm Euroblock for 4 ohm or distributed systems and shall accept from 10 - 22-gauge wire.

The unit is factory preset to the 150-watt setting in the 70.7-volt operating mode. with a tap switch located on the front baffle.

The system shall be the SoundTube CM1001d-T for low- and high-impedance applications.

SoundTube Entertainment

6430 Business Park Loop Road Park City, Utah 84098 Phone 435.647.9555 435.647.9666 Toll Free 800.647.TUBE www.soundtube.com

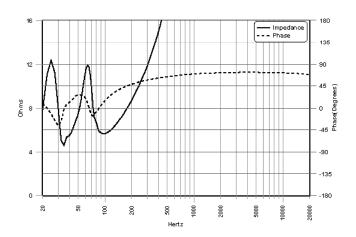
All SoundTube products come with a 5-year limited warranty.



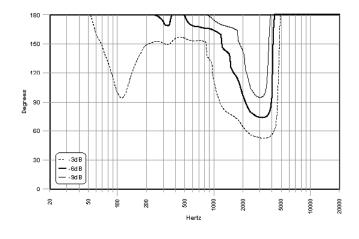
Graphs and Plots

Frequency Response

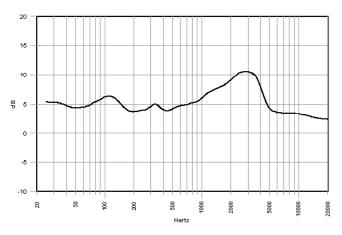
Phase/Impedance Response



Vertical Beamwidth

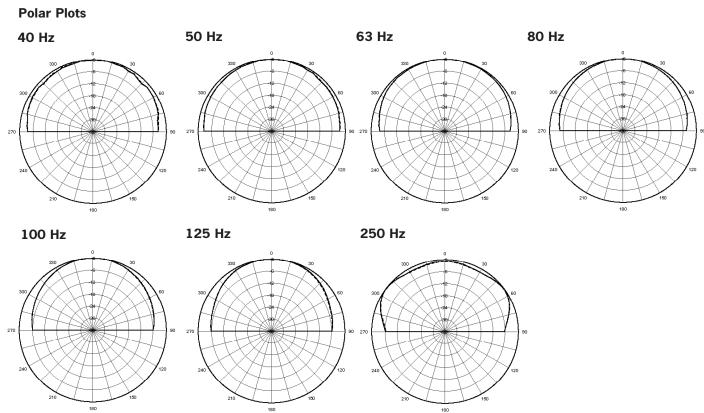


Directivity Index (DI)

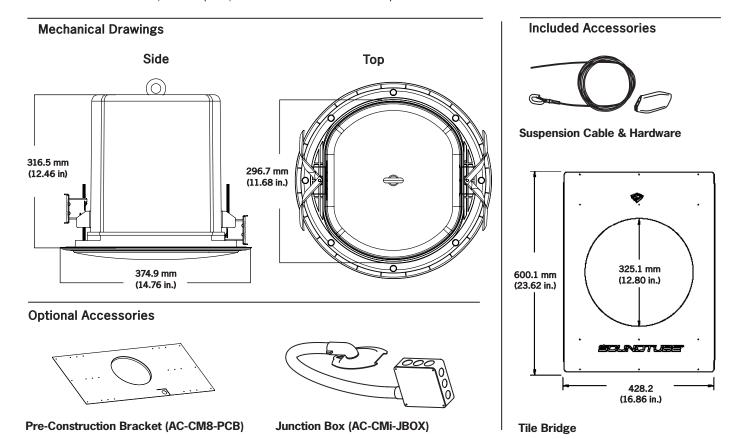


CM1001d-T | In-Ceiling Subwoofer Technical Information for System Engineers





Technical data, EASE™ plots, SoundTubeSPEC™ software & product downloads available at www.soundtube.com



SoundTube Entertainment manufactures a complete line of speakers for: