

SPECIFICATIONS

Loudspeaker Type:	2-way, horn loaded coaxial, weather-resistant		
Operating Range:	85 Hz to 16 kHz 125 Hz to 10 kHz (±4 dB)		
Max Input Ratings:	200W, 70V/100V		
Recommended Power Amplifier:			
Sensitivity (1W/1m):	100 dB SPL (125 Hz to 10 kHz 1/3 octave bands) 101 dB SPL (250 Hz to 4 kHz speech range)		
Maximum Output on 200W Tap:			
200W Nominal Impedance:	25 ohms		
200W Minimum Impedance:	16.4 ohms @ 8.7 kHz		
Nominal –6dB Beamwidth:	90° H (+1° / -46°, 1.6 kHz to 12.5 kHz) 40° V (+16° / +1°, 1.6 kHz to 12.5 kHz)		
Axial Q / DI:	18.1 / 12.6, 1.6 kHz to 10 kHz		
Crossover Frequency:	2 kHz		
Recommended Signal Processing:	90 Hz high pass filter		
Drivers:	LF (1) 12" Ferrofluid-cooled HF (1) 1" exit, titanium free, Ferrofluid-cooled		
Driver Protection:	DYNA-TECH		
Input Connection:	12 foot (4 m) SJOW #16 gauge		
Controls:	4 position autoformer TAP select switch 70V switchable taps @ 200W, 100W, 50W, 25W 100V switchable taps @ 200W, 100W, 50W		
Enclosure:	Rotomolded LLDPE, light grey		
Mounting/Rigging Provisions:	(5) 3/8-16 rigging points		
Grille:	3-layer WeatherStop [™] , light grey (Zinc-rich epoxy dual-layer powder coated perforated steel grille, foam, woven poly mesh)		
Environmental	(Zinc-rich epoxy dual-layer powder coated		
Environmental	(Zinc-rich epoxy dual-layer powder coated perforated steel grille, foam, woven poly mesh) IEC529 IP55W rating with a minimum 5-degree		
Environmental Performance:	(Zinc-rich epoxy dual-layer powder coated perforated steel grille, foam, woven poly mesh) IEC529 IP55W rating with a minimum 5-degree downward aiming angle		
Environmental Performance: Required Accessories:	(Zinc-rich epoxy dual-layer powder coated perforated steel grille, foam, woven poly mesh) IEC529 IP55W rating with a minimum 5-degree downward aiming angle 24 dB/Oct high pass filter (1) Yoke bracket, light grey		
Environmental Performance: Required Accessories: Supplied Accessories:	(Zinc-rich epoxy dual-layer powder coated perforated steel grille, foam, woven poly mesh) IEC529 IP55W rating with a minimum 5-degree downward aiming angle 24 dB/Oct high pass filter (1) Yoke bracket, light grey (1) Aiming strap		
Environmental Performance: Required Accessories: Supplied Accessories: Optional Accessories: Dimensions—Height: Width:	(Zinc-rich epoxy dual-layer powder coated perforated steel grille, foam, woven poly mesh) IEC529 IP55W rating with a minimum 5-degree downward aiming angle 24 dB/Oct high pass filter (1) Yoke bracket, light grey (1) Aiming strap PMB Series pole mount brackets 16 inches (406.4 mm) 16 inches (406.4 mm)		

NOTES:

1. Sensitivity: Free field pink noise measurement at 40 ft (12.2 m) at 60%

power; extrapolated to 1 meter and an input of 2.83 volts RMS.

2. Watts: All wattage figures are calculated using the rated nominal impedance.



AP	PL	ICA [®]	τιο	NS

- Fill speaker for stadia, athletic fields, arenas and race tracks
- · Convention centers
- · Outdoor background music / paging systems
- Theme and amusement parks
- · Fairgrounds, rodeos, air shows
- Malls, cruise ships, skating rinks
- · Swimming pools
- · Portable sound systems

FEATURES

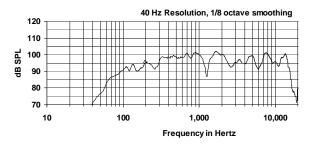
- Weather-resistant, rotomolded UV enclosure
- · Weather-treated drivers and crossovers
- Corrosion-resistant zinc-rich epoxy dual-layer powder coated steel grille and yoke
- · Pattern control down to 630 Hz
- · High efficiency
- · Integral mounting points
- · High power passive crossover
- DYNA-TECH protection circuitry
- Multi-tap 200W autoformer for 70V and 100V inputs

DESCRIPTION

The R.5-94TZ two-way, full-range loudspeaker system is engineered to provide quality full-range sound projection in a variety of outdoor and indoor applications. Its wide range, smooth frequency response and high efficiency ensure both high fidelity music reproduction and superb projection of clear intelligible speech with very low distortion. An input autoformer with switchable taps provides impedance matching to 70V or 100V lines. Five-year limited product warranty; fifteen-year enclosure warranty.

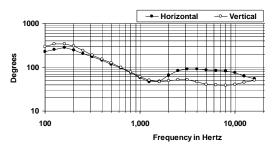


FREQUENCY RESPONSE

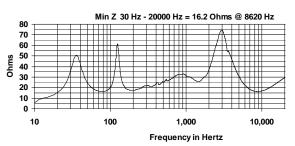


BEAMWIDTH

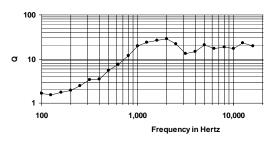
DIMENSIONS



200W IMPEDANCE



AXIAL Q



R.5 YOKE 16.000" [406.4] 16" 15.94-(404.88mm) (406.4mm) .197" [5] 10.197" [259] 10.0" [254] 16' (TYP (406.4mm) 16.394" [416.4] 8.197" [208.2] 2.000" [50.8] φ **REAR VIEW** SIDE VIEW FRONT VIEW -2.750" [69.85] 1.000" [25.4]-4.625" [117.48]

ARCHITECTURAL SPECIFICATIONS

The loudspeaker system shall be a horn-loaded, two-way, coaxial design consisting of one 12" Ferrofluid-cooled driver and one 1" exit, titanium free, Ferrofluid-cooled compression driver mounted on a horn inside the cabinet. The drivers shall be connected to a passive crossover network with a crossover frequency at 2 kHz with driver protection using DYNA-TECH protection circuitry. The cabinet shall be a rotomolded linear low density polyethylene enclosure providing weather and UV resistance with a three-layer weather resistant grille. The steel grille shall be powder coated with a proprietary zinc-rich epoxy dual-layer powder coating process in light grey to color match the enclosure. The system shall have an IEC529 IP rating of IP55W with a minimum 5-degree downward aiming angle. The input connection shall be one 12' (4m) SJOW #16 gauge cable with stripped ends. The enclosure shall incorporate five 3/8-16 rigging points for multiple mounting options. In addition, the loudspeaker will be supplied with one zinc-rich epoxy dual-layer powder coated steel yoke bracket and one multi-tap autoformer for 70V and 100V inputs. The loudspeaker system shall have an amplitude response of 125Hz to 10 kHz (+/- 4 dB SPL), an input capacity of 200W (70V/100V), 101 dB SPL sensitivity @ 2.83V / 1 meter between 250 Hz to 4 kHz at a nominal 8 ohm impedance. The nominal dispersion shall be 90° x 40° over a frequency range of 1.6 kHz to 12.5 kHz. The dimensions of the enclosure are defined as 16" x 16" (HWD) at a weight of 37 lbs.

Community strives to improve its products on a continual basis. Specifications are therefore subject to change without notice.



Communitypro.com R.5-94TZ [30NOV2009]