PowerShare PS604 adaptable power amplifier





Product Description

Bose PowerShare PS604 adaptable power amplifier delivers 600 watts for fixedinstall applications. Through patented technology, total amplifier power is shared across all output channels, allowing installers the freedom to utilize power where needed. With support for both low- and high-impedance loads up to 100V, PowerShare amplifiers adapt to a wide range of applications. Onboard configurable loudspeaker processing and direct access to zone controllers eliminate the need for an additional signal processor in many installations, while outstanding audio performance and reliability are assured with patented technologies inherited from the field-proven PowerMatch® line. This unique set of features and technologies makes PowerShare one of the most versatile highperformance amplifiers available.

Key Features

- PowerShare Technology Patented PowerShare technology allows the total 600 watts of power to be shared asymmetrically across all outputs, as each output is capable of delivering full power. Instead of selecting amplifier power based on the needs of the largest zone, installers now have the freedom to use total amplifier power in the application. This enables more flexibility during the initial design, or later on-site when making unplanned changes that take advantage of surplus power.
- Load-Independent Outputs Each channel can be configured for lowimpedance (4-8 Ω) or high-impedance (70/100V) applications without bridging, use of jumpers, or software settings.
- DFL™ System The Dual Feedback Loop system, inherited from the field-proven Bose PowerMatch® amplifier line, improves performance and reliability through continuous monitoring and control of both the current and voltage delivered to each output load. This combination provides improved linearity and lower distortion, while protecting loudspeakers.
- Integrated Loudspeaker Processing with Optional PowerShare Editor **Configuration –** For applications requiring additional signal processing the PowerShare Editor Software offers real-time selection and control of Bose loudspeaker EQs, 9-band PEQs, standard mixing, crossover, delay, and mute/ output polarity through a USB connection. For basic setups without a PC, rear-panel settings allow installers to recall Bose loudspeaker equalization and protection per output channel. These features eliminate the need for an external signal processor in many applications.
- **ControlCenter Zone Controller** Accessories - Bose ControlCenter CC-1 zone controllers can be directly attached for remote adjustment of amplifier outputs, further extending stand-alone amplifier applications.

· Auto-Standby - Designed to save power consumption when not in use. PowerShare amplifiers can be configured to automatically enter standby mode when the audio signal falls below a set threshold, then wake when audio returns.

Applications

Designed for a wide range of applications. includina:

- · Performing arts venues
- · Houses of worship
- · Conference centers
- · Retail stores
- · Restaurants and bars
- · Hospitality venues

PowerShare PS604 adaptable power amplifier



Technical Specifications

Power Rating					
Amplifier Power	4 x 150 W (THD+N < 0.04%, 1 kHz, 4-8 Ω, 70/100V)				
Maximum Power per Channel	600 W @ 4-8 Ω, 70/100V				
Gain (Low-Z mode)	32 dB				
Gain (70V mode)	35 dB				
Gain (100V mode)	38 dB				
Audio Performance					
Frequency Response	4-8 Ω: 20 Hz – 20 kHz (+/- 0.5 dB @ 1 W) 70/100V: Same as 4-8 Ω with 50 Hz high-pass filter				
Channel Separation (Crosstalk)	> 85 dB @ 1 kHz, > 65 dB @ 20 kHz				
Signal to Noise Ratio	100 dB (at rated power, A-weighted)	100 dB (at rated power, A-weighted)			
Audio Inputs					
Input Channels	4 balanced				
Connectors	12-pin Euroblock	12-pin Euroblock			
Input Impedance	20 kΩ	20 kΩ			
Maximum Input Level	20 dBu (at 12 dBu sensitivity setting)				
Sensitivity	4 / 12 dBu (low / high sensitivity)	· · · · · · · · · · · · · · · · · · ·			
Audio Outputs					
Outputs	4	4			
Connectors	8-pin inverted Euroblock				
Integrated DSP					
A/D and D/A Converters	24-bit / 48 kHz				
Processing Functions	Standard mixer, loudspeaker EQ, 9-band PEQ, Vpeak/Vrms limiters, delay, band pass, mute/output polarity inversion				
Loudspeaker Presets	Flat, DS16, DS40, DS100, FS3B, 402, 802, MA12EX, RMU105 and RMU108				
Audio Latency	1 ms (any input to speaker output)				
Indicators and Controls					
Power LED	Solid green: Power is on. Blinking green: Unit is in standby	mode. Solid amber: Thermal fault. Solid red: Supply fault.			
Input Signal LED	Green: Signal present. Amber: Input is near clipping. Red: Input is clipping. Solid red: Indicates a fault.				
Output Limit LED	Amber: Amplifier limiting an output. Blinking red: Amplifier muted. Solid red: Indicates a fault.				
Controls, Front Panel	Power On/Off				
Controls, Rear Panel	Amplifier mode DIP switches, loudspeaker EQ dials, output a	Amplifier mode DIP switches, loudspeaker EQ dials, output attenuators			
Electrical					
Mains Voltage	100 VAC - 240 VAC (±10%, 50/60 Hz)				
AC Power Consumption	120 VAC: 79 W (Standby), 124 W (Max)	230 VAC: 88 W (Standby), 184 W (Max)			
Mains Connector	Standard IEC (C14)				
Maximum Inrush Current	14.14 A (230 VAC / 50 Hz), 8.04 A (120 VAC / 60 Hz)				
Protections	High temperature, output short, extra high frequency (EHF), excessively low or high AC line voltage				
Physical					
Dimensions (H x W x D)	44 mm x 483 mm x 414 mm (1.7" x 19.0" x 16.3")				
Shipping Weight	7.8 kg (17.2 lb)				
Net Weight	6.4 kg (14.1 lb)				
Cooling System	Microprocessor controlled, variable speed fans, left to right air flow				
General					
Inputs (Control)	R I-45 remote input for volume control using the CC-1 Con	trolCenter zone controllers, or for connection to the CV41_LISR input for			
inpato (Oonto)	configuring the amplifier with PowerShare Editor software.	trolCenter zone controllers, or for connection to the CV41. USB input for Mute input control.			

For additional specifications and application information, please visit pro.Bose.com. Specifications subject to change without notice



PowerShare PS604 adaptable power amplifier





- 1 POWER switch ON/OFF AC power.
- 2 Power LED
 - · Solid green LED indicates the unit is ON.
 - Blinking green LED indicates the unit is in low-power mode.
 - · Solid amber LED indicates an over-temperature fault.
 - · Solid red LED indicates a power supply fault.
- 3 INPUT 1, 2, 3, 4 SIGNAL LED Each LED operates independently.
 - · Green LED indicates signal is present.
 - · Amber LED indicates signal is near clipping.
 - · Red LED inciates clipping.
 - LEDs will display solid red if a power supply fault is detected.
- **OUTPUT 1, 2, 3, 4 LIMIT LED** Each LED operates independently.
 - · LED is amber when the amplifier is limiting the corresponding output due to exceeding the specified loudspeaker Vpeak or Vrms limits.
 - If the sum of the amplifier outputs exceeds 600 watts, then the amplifier will limit all outputs equally, and all LEDs will show limiting simultaneously.
 - LEDs will display solid red if an amplifier, power supply, or EHF fault is detected.
 - · LEDs will blink red when all outputs are muted.



- INPUT Balanced 12-pin Euroblock line-level input connector.
- **USB** Connect the amplifier to a PC using a USB connection. This allows you to use the PC-based PowerShare Editor software to configure the advanced features of the amplifier.
- **3 CHANNEL 1, 2, 3, 4 EQ** Each dial provides loudspeaker equalization presets per channel: DS 16, DS 40, DS 100, FS3B, 402, 802, MA12EX, RMU105, and RMU108. Use the Flat setting for FS3 Systems.
- CONTROL CENTER RJ-45 input connector for Bose CC-1 ControlCenter zone controllers or CV41 4-to-1 converter only.
- **MUTE** Contact closure connection where a short across the mute connector will mute all outputs. Mute polarity can be inverted with the PowerShare Editor software.
- OIP SWITCHES A bank of switches used to set amplifier configuration.
- **OUTPUT ATTENUATION 1, 2, 3, 4** Output attenuators for each output. Turn the controls clockwise to decrease attenuation and counter-clockwise to increase attenuation.
- **3 OUTPUT** Inverted 8-pin Euroblock connector for loudspeaker connections. Each channel can deliver up to 600 watts regardless of load into 4 Ω, 8 Ω, 70V, or 100V. Outputs are not bridgeable.
- AC Inlet Removing the AC cord when the amplifier is on is equivalent to powering down using the front panel power switch, and is an acceptable power-down method.



PowerShare PS604 adaptable power amplifier



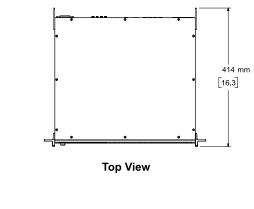
AC Current Draw and Thermal Dissipation Information

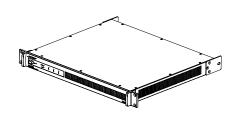
Amplifier rated channel power is 600 W, distributed across four outputs for the PS604.

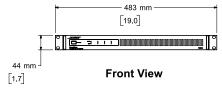
PS604 AC Current Draw and Thermal Dissipation (120 VAC, 60 Hz)						
Test Signal & Power Level	Load Configuration (All channels driven)	Total Audio Output, W	Line Current,	Thermal Dissipation, Max		
				Watts	BTU/hr	kCal/hr
Power On, Idling		0	0.7	79	270	68
1/8th Rated Power IEC286 Bandlimited Pink Noise	4-8 Ω	75	1.5	110	374	94
1/8th Rated Power IEC286 Bandlimited Pink Noise	70/100V	75	1.4	91	312	79
1/3rd Rated Power IEC286 Bandlimited Pink Noise	4-8 Ω	200	2.7	124	433	107
1/3rd Rated Power IEC286 Bandlimited Pink Noise	70/100V	200	2.7	122	415	105

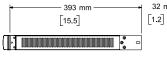
PS604 AC Current Draw and Thermal Dissipation (230 VAC, 50 Hz)						
Test Signal & Power Level	Load Configuration (All channels driven)	Total Audio Output, W	Line Current,	Thermal Dissipation, Max		
				Watts	BTU/hr.	kCal/hr.
Power On, Idling		0	0.4	88	301	76
1/8th Rated Power IEC286 Bandlimited Pink Noise	4-8 Ω	75	0.8	106	361	91
1/8th Rated Power IEC286 Bandlimited Pink Noise	70/100V	75	0.8	99	339	85
1/3rd Rated Power IEC286 Bandlimited Pink Noise	4-8 Ω	200	1.4	123	420	106
1/3rd Rated Power IEC286 Bandlimited Pink Noise	70/100V	200	1.7	184	628	158

Mechanical Diagrams









Right View

DIMENSIONS APPLY TO BOTH SIDES



Rear View





PowerShare PS604 adaptable power amplifier



Safety and Regulatory Compliance

The PowerShare PS604 adaptable power amplifier complies with CE requirements and is UL listed according to UL60065 (7th edition) and CAN/CSA C22.2 No. 60065-03; CB approved, according to IEC60065 (7th edition), including group and national differences. This model also complies with FCC Part 15B Class A (10-1-2014), EN55103-1:2009 +A1:2012, EN55103-2:2009, and CISPR 13: Ed. 5.0 (2009-06) requirements.

Product Codes

PowerShare PS604 adaptable power amplifier

US-120V	743382-1410
EU-230V	743382-2410
JP-100V	743382-3410
UK-230V	743382-4410
AU-240V	743382-5410

Accessories

ControlCenter CC-1 zone controller

US-Black	768932-0110
US-White	768932-0210
EU-Black	768932-2110
EU-White	768932-2210
JP-Black	768928-3110
JP-White	768928-3210

ControlCenter CV41

4-to-1 converter 768928-0010

PowerShare Editor software





